



Agenda note of the 169th Meeting of

STATE LEVEL **BANKERS' COMMITTEE**

Madhya Pradesh

SEPTEMBER 20, 2018, BHOPAL

Jan Dhan Darshak Mobile App- A Citizen centric mobile application to locate the banking infrastructure service points like Bank branch, ATM,

Bank Mitra and Post office locations across the country



TABLE OF CONTENTS

| Agenda | Agenda item | Dage |
|--------|-------------------------------------------------------------------------------------------|-------|
| | Agenda nem | Page |
| no. | A C TO L CACOTO CLDC C LLL | no. |
| 1 | Action Taken report on action points of 168 th SLBC meeting held on 30.05.2018 | 8-11 |
| 2 | Review of Banking Development in Madhya Pradesh Q-1 FY 2018-19 | 12-15 |
| | | |
| | Key Banking parameters of the State as on 30.06.2018 | 12 |
| | Major highlights of Q-1 FY 2018-19 | 13 |
| | Performance and significant developments | 14 |
| | RBI Norm vis-à-vis performance of banks in Madhya Pradesh as on | 15 |
| | June 30, 2018 | |
| 3 | Performance of Commercial Banks in Madhya Pradesh vis-à-vis Country | 16 |
| | Terror mance of Commercial Danks in Flading a Fladesh vis a vis Councily | |
| 4 | Micro Finance Institutions in Madhya Pradesh-An overview | 17-19 |
| _ | Trife of mance institutions in triadity at Faucsii 7th over view | 1, 1, |
| | Micro Finance | 17 |
| | Micro Finance Institutions network | 17 |
| | MFIs working in Madhya Pradesh as on 05.04.2018 | 18 |
| | Key challenges | 19 |
| 5 | Small Finance Banks & Payment Banks in Madhya Pradesh-An overview | 20-22 |
| 3 | Sman Finance Danks & Layment Danks in Maunya Llauesn-An overview | 20-22 |
| | Scope of activities for SFBs | 20 |
| | ^ | 20 |
| | - Status III Maniful Made Sil as Oli Valle 30, 2010 | |
| | - Tuy mont Builds | 21 |
| | Scope of activities | 21 |
| | What can payment banks do? | 21 |
| 6 | Investment credit in agriculture sector | 23-25 |
| | Status as on 30.06.2018 | 23 |
| | Agency wise status as on June 30, 2018 | 23 |
| | Constraints on investment | 24 |
| | Suggestions | 24-25 |
| 7 | 'Pension Apke Dwar' Scheme | 26-28 |
| | Pension payment to social security pensioners | 26 |
| | Banks having inactive BCs as on 12.09.2018 | 27 |
| | Gap analysis for deployment of additional Business Correspondents | 28 |
| 8 | Direct Benefit Transfer to MGNREGA workers | 29-30 |
| | | |
| 9 | Review of performance under Annual Credit Plan Q-1 FY 2018-19 | 31-32 |
| | Highlights | 31 |
| | Agency wise ACP performance FY 2018-19 upto June 30, 2018 | 32 |
| 10 | Pradhan Mantri Jan Dhan Yojana beyond 28.08.2018 | 33 |
| | | |
| 11 | Financial Inclusion | 34-37 |
| | | |
| | Extended Gram Swaraj Abhiyan | 34 |
| | Operative CASA-Cumulative status as on 30.06.2018 in M.P. | 35 |
| | Pradhan Mantri Jan Dhan Yojana-Status in M.P. | 35 |
| | Number of accounts (PMJDY) agency wise as on 30.06.2018 | 36 |
| | Business Correspondents status in Madhya Pradesh as on 30.06.2018 | 36 |
| | Ocanacity & product enhancement at BC point | 36 |

| | PMJJBY & PMSBY-status in Madhya Pradesh as on 30.06.2018 | 37 |
|----|---------------------------------------------------------------------------------------------|-------|
| | Pro-rata premium in PMJJBY scheme | 37 |
| | Atal Pension Yojana-Status in Madhya Pradesh as on 30.06.2018 | 37 |
| 12 | Non-Performing Assets in Banks | 38-41 |
| | | |
| | Status as on 30.06.2018 | 38 |
| | NPA status in PCA PSBs vis-à-vis Non-PCA PSBs | 39 |
| | Year on year NPA% variation in Non PCA Banks | 39 |
| | Orowth in the Assets-PCA PSBs vis-à-vis non PCA PSBs | 40 |
| | NPA under Government Sponsored Schemes-status as on June 30, | 41 |
| | 2018 | |
| | (BRISC) Bank Recovery Incentive Scheme-status | 41 |
| 13 | Micro, Small & Medium Enterprises | 42 |
| | States as 20.00 2019 | 42 |
| | Status as on 30.06.2018 | 42 |
| | Removal of credit caps on MSME (Services) under priority sector | 42 |
| 14 | Education loans | 43-45 |
| 14 | Status in Madhya Pradesh as on June 30,2018 | 43-43 |
| | Agency wise growth under Education loans | 43 |
| | Higher Education loans target vis-à-vis achievement Q-1 FY 2018-19 | 43 |
| | Higher Education Loan Settlement Scheme & CGFSEL | 44 |
| | Member lending Institutions (MLIs) registered under CGFEL | 45 |
| 15 | Government Sponsored Schemes | 46-50 |
| | • | |
| | Mukhaya Mantri Yuva Udyami Yojana, Maukhya Mantri Swarojgar | 46 |
| | Yojana, Mukhya Mantri Arthik Kalyan Yojana & Mukhya Mantri | |
| | Krishak Udyami Yojana | |
| | Pradhan Mantri Employment Generation programme (PMEGP) Q-1 | 47 |
| | FY 2018-19 | |
| | National Rural Livelihood Mission (NRLM) Q-1 FY 2018-19 | 47 |
| | Pradhan Mantri Mudra Yojana (PMMY) Q-1 FY 2018-19 | 47 |
| | Stand up India Scheme Q-1 FY 2018-19 | 48 |
| | Pradhan Mantri Awas Yojana-Urban-Credit Linked Subsidy release | 48 |
| | status Dairy Entrepreneurship Development Scheme (DEDS)-Subsidy release | 40 |
| | status | 48 |
| | Acharya Vidya Sagar Gau Samvardhan Yojana- Subsidy release status | 49 |
| | Mukhya Mantri Yuva Mandi Udyami Yojana-Proposed scheme | 49 |
| | Product code for Muhhya Mantri Krishak Udyami Yojana | 49 |
| | Swarojgar Sammelan on 4th August 2018 | 49 |
| | Some issues with respect to government sponsored schemes | 50 |
| 16 | Reconstitution of the Sub-committees of SLBC | 51-53 |
| | | |
| | Steering Sub committee | 51 |
| | Sub-committee on MSME & Government Sponsored Schemes | 51 |
| | Sub-committee on Education loans & Skill Development | 52 |
| | Sub-committee on Financial Inclusion | 52 |
| | Sub-committee on Digital transactions | 52 |
| | Sub-committees to keep in the existing structure | 53 |
| | Dissolution of the sub-committees | 53 |
| 17 | Constituting of Development and Alexander 1. 1. 1. 1. 1. 1. | 51.56 |
| 17 | Creation of Bank's charge on the land records electronically-commencing | 54-56 |
| | the project | |

| 18 | Credit Deposit Ratio as on June 30, 2018 | 57-58 |
|----|-----------------------------------------------------------------------------------|-------|
| | Status | 57 |
| | District wise CD Ratio | 58 |
| | Districts with CD ratio below 40% as on 30.06.2018 | 58 |
| | | |
| 19 | CM Helpline Complaint | 59-60 |
| | Proposed change in L1 and L2 officer | 59 |
| | Redressal of CM Helpline complaints pending at L1 to L4 level | 60 |
| | | |
| 20 | Opening of Banking Outlets in villages having population 5000 and above. | 61 |
| | | |
| 21 | Notice issued to Banks by Nagar Palika Nigam-Khandwa | 62 |
| | | (2) |
| 22 | Credit financing to water and sanitation sector | 63 |
| 23 | Cook management must seel during election maried | 64 |
| 23 | Cash management protocol during election period | 04 |
| 24 | Other Agenda | 65 |
| 24 | Rural Self-Employment Training Institutes | 65 |
| | Pending claim for reimbursement | 65 |
| | Self Help Groups bank linkages | 65 |
| | Credit facility to Minority community | 65 |
| | Credit facility to SC/ST | 65 |
| | Credit facility to women beneficiaries | 65 |
| 25 | Sub-committee meetings of SLBC | 66-70 |
| | | |
| | Sub-committee on Self Help group | 66 |
| | Sub-committee on Industry/MSME | 68 |
| | Sub-committee on Agriculture | 68 |
| | Sub-committee on improving CD Ratio | 69 |
| | Sub-committee on Recovery | 69 |
| | Sub-committee on Education loans | 70 |
| | Sub-committee on Housing | 70 |
| 26 | Pradhan Mantri Fasal Bima Yojana- Description of difficulties | 71 |
| | | |
| | Any other issue with permission of the Chair | 72 |
| | | |

DATA TABLE

| Table | Contents of Data Table showing progress in Madhya Pradesh as on 30.06.2018 | Page |
|--------|-------------------------------------------------------------------------------------------------------|------|
| No. | | No. |
| 1 | Bank wise position of branches/ATMs | 74 |
| 2 | Centre wise information regarding Deposits, Advances and CD Ratio | 75 |
| 3i | Bank wise total Deposits, Advances and CD Ratio | 76 |
| 3ii | District wise Credit Deposit Ratio | 77 |
| 4 | Bank wise outstanding of Agriculture under Priority Sector advances | 78 |
| 5 | Bank wise outstanding of MSMEs under Priority Sector advances | 79 |
| 6 | Bank wise outstanding of Export Credit, Education, Housing, Social Infrastructure, | 80 |
| | Renewable Energy & others under Priority Sector advances | |
| 7 | Advances to Weaker Sections | 81 |
| 8 | Bank wise outstanding of Non-Priority Sector advances | 82 |
| 9(i) | Target and ACP Q-1 FY 2018-19 achievement of Farm Credit & crop loans under Agriculture | 83 |
| 9(ii) | Target and ACP Q-1 FY 2018-19 achievement under Agriculture Infrastructure, | 84 |
| | Ancillary activities under Agriculture | |
| 10 | Target and ACP Q-1 FY 2018-19 achievement of MSMEs under Priority Sector | 85 |
| 11(i) | Target and ACP Q-1 FY 2018-19 achievement of Export Credit, Education & Housing under Priority Sector | 86 |
| 11(ii) | Target and ACP Q-1 FY 2018-19 achievement of Social Infrastructure, Renewable | 87 |
| | Energy & others under Priority Sector | |
| 12 | Target and ACP Q-1 FY 2018-19 achievement under Non-Priority Sector | 88 |
| 13 | Bank wise position of NPA | 89 |
| 14 | Bank wise NPA under Priority Sector advances | 90 |
| 15 | Bank wise NPA under Non-Priority Sector advances | 91 |
| 16 | Bank wise NPA under Govt. Sponsored Schemes | 92 |
| 17 | Progress under Kisan Credit Card | 93 |
| 18 | Progress under Higher Education loans | 94 |
| 19 | Position of SHGs bank linkage programme | 95 |
| 20 | Loans outstanding to Minority Communities | 96 |
| 21 | Loans disbursed to Minority Communities | 97 |
| 22 | Loans outstanding to SC/STs | 98 |
| 23 | Loans disbursed to SC/STs | 99 |
| 24 | Advances to women | 100 |
| 25 | District wise progress under Pradhan Mantri Jan DhanYojana | 101 |
| 26 | Progress under Rural Self Employment Training Institutes (RSETIs | 102 |
| 27 | Bank wise progress under MUDRA Yojana | 103 |
| 28 | District wise progress under Standup India Scheme | 104 |
| 29 | Bank wise-Pradhan Mantri Awas Yojana-Urban | 105 |
| 30 | District wise PMMJJBY & PMSBY | 106 |
| 31 | Bank wise Aadhaar Authentication in operative CASA | 107 |
| 32 | Business Correspondent's status in M.P. | 108 |
| 33 | CM Help Line Complaint status-District wise | 109 |
| | | |

ABBREVIATION

ACP : Annual Credit Plan

ACS : Additional Chief Secretary

APC : Agriculture Production Commissioner

APY : Atal Pension Yojana

BC : Business Correspondent

BRISC : Bank Recovery Incentive Scheme
CASA : Current Account Savings Account
CIF : Commissioner Institutional Finance

CLR : Commissioner Land Records
DFS : Department of Financial Services

DEDS : Dairy Entrepreneurship Development Scheme

EWS : Economically Weaker Sections

FLCC : Financial Literacy Credit Counselling Centres

HFC : Housing Finance Company
IPPB : India Post payment Bank
JLG : Joint Liability Group
KCC : Kisan Credit Card
LDM : Lead District Manager

MFI : Micro Finance Institution

MFIN : Micro Finance Institution Network

M.M : Margin Money

MIG : Middle Income Group

MMAKY : Mukhya Mantri Arthik Kalyan Yojana
MMSY : Mukhya Mantri Swarojgar Yojana
MMYUY : Mukhya Mantri Yuva Udyami Yojana
MSME : Micro, Small & Medium Enterprises
MoU : Memorandum of Understanding
NABCON : NABARD Consultancy Services
NBFC : Non-Banking Finance Company

NPA : Non Performing Asset
ODF : Open Defecation Free
PMAY : Pradhan Mantri Awas Yojana
PMJDY : Pradhan Mantri Jan Dhan Yojana

PMJJBY : Pradhan Manti Jeevan Jyoti Bima Yojana

PMMY : Pradhan Mantri Mudra Yojana

PMSBY : Pradhan Mantri Suraksha Bima Yojana

RRC : Revenue Recovery Certificate

SARFAESI : Securitization & Reconstruction of Financial Assets & Enforcement of Sec. Int. Act

SCB : Scheduled Commercial Banks

SHG : Self Help Group SOF : Scale of Finance SUI : Stand-up India

ADOPTION OF THE MINUTES OF THE 168th SLBC MEETING HELD ON 30.05.2018

The Minutes of 168th meeting of SLBC held on 30th May, 2018 were circulated to all concerned and were uploaded on website of SLBC (<u>www.slbcmadhyapradesh.in</u>) and website of Directorate of Institutional Finance, Government of Madhya Pradesh (<u>www.dif.mp.gov.in</u>).

NO AMENDMENTS/SUGGESTIONS WERE RECEIVED. THEREFORE, THE HOUSE IS REQUESTED TO CONFIRM AND ADOPT THE MINUTES.

ACTION TAKEN REPORT ON ACTION POINTS OF 168th SLBC MEETING HELD ON 30.05.2018

| Sr. | Agenda Item/Action Points | Action Taken Report |
|-----|--------------------------------------------------------------------------------------------------------------------------------------------------------------------------------------------------------------------------------------------------------------------------------------------------------------------------------------------------------------------------|------------------------------------------------------------------------------------------------------------------------------------------------------------------------------------------------------------------------------------------------------------------------------------------|
| 1 | Credit Deposit Ratio | |
| | Hon'ble Chief Minister expressed concern about 7 districts registering less than 40% CD ratio. He suggested that the state government as well as the banks should together draw an actionable and implementable plan to improve the CD ratio of these 7 districts. Action: State Government and LDM, Shahdol, Dindori, Mandla, Anuppur, Umaria Tikamgarh and Singrauli. | Substantial improvement in CD ratio of these districts has been observed during the quarter ended June 2018 except Shahdol district. One new district "Rewa" has entered in the list of low CD ratio district during the current quarter. Details are given in the agenda note. |
| 2 | Agriculture Term Loan | |
| | Chief General Manager-NABARD requested banks to extend more term loans for projects. So that state can achieve share of agriculture term loan in total agricultural credit to minimum Norm of 32% for the country. Action: All Banks | No improvement has been observed on this score. The share of agriculture term loan to total agricultural credit was 23.42% during current quarter. However, it was 32.52% for the Commercial Banks as of June 2018, which is slightly more than the minimum Norm of 32% for the country. |
| | Animal Husbandry | |
| | Principal Secretary, Animal Husbandry requested to include animal husbandry in the next SLBC agenda for discussion. All banks were requested to provide data from June-2018 quarter in this regard. | Details of credit flow to Animal husbandry is given in the agenda note. |
| | Action: SLBC & All Banks | |
| 3 | Synchronizing Annual Credit Plan and Corporate Plan of the Banks Citing reference to the new guidelines of RBI, Chief General Manager-NABARD said that the annual credit plan and the corporate credit plan of the banks should be synchronized and a confirmation to this aspect should be given by June 30, 2018. Action: All Banks | No bank has given confirmation on this score. |

4 On-line charge registration on land by Banks

It was informed by the state government that pilot project would be started in four districts namely Indore, Jabalpur, Gwalior and Shivpuri in the month of June 2018.

Action: CLR, Govt. of M.P.

The pilot project for creation of Bank's charge on the land records electronically will be commencing shortly in districts Shivpuri, Gwalior, Jabalpur, Hoshangabad & Indore. To put this module in usage, Branch Managers of these districts are being trained. Once the training will be completed, final roll out will be made in these districts.

Lessons learnt and best practices shall be incorporated in the application module.

5 Rejection of government grant, welfare benefits etc. in inoperative accounts

It was brought to notice by the state government about non-credit of scholarship, welfare benefits etc. extended by the government in some beneficiaries' accounts due to becoming the accounts dormant/inoperative. Citing reference to RBI circular dated 17.09.2013, banks were requested to follow the RBI circular and advised to approach their corporate office to make necessary changes in product code of such accounts.

Action: All Banks

Banks informed that they have approached their corporate office to make necessary changes in the product code.

In the meanwhile, banks have requested to provide the list of such beneficiaries. The concerned departments of the state government are requested to provide the list of such beneficiaries to respective banks for further action.

6 Special committee to monitor Business Correspondents

It was proposed to form a special subcommittee to work out the modalities to commence door step pension payment to old age pensioners, MGNREGA workers etc. The committee will monitor the business correspondents.

Action: State Government

Special committee has been formed under the chairmanship of the Principal Secretary, Social Justice and Disability Welfare of the state government.

Details are given in the agenda note.

7 Currency chest for Cooperative Banks

Principal Secretary, Finance & Commissioner, Institutional Finance informed that cooperative banks do not have currency chest, which may be considered by Cooperation Department for smooth currency management in cooperative banks

Action: State Government

RBI has not considered request of Apex Bank for opening of currency chest.

8 Government Sponsored Schemes

(i) Swarojgar Sammelan

Hon'ble Chief Minister informed that "Swarozgar Sammelans" will be organized on 4th August 2018 at all the districts. He appealed banks to identify the potential borrowers and complete due diligence

(i) The sammelans were organized on the day. More than 50,000 cases were sanctioned/disbursed during the day.

exercise at the earliest so that sammelans attain success.

Action: All Banks

(ii) Participation of MFIs in Swarojgar Sammelans

MFIs were requested to participate in Swaraojgar Sammelans

Action: MFIs

(iii) PMEGP

a) The department informed that during current financial year, banks have already been sanctioned Rs. 39 crores. However, cases are pending for disbursement.

Action: Concerned Banks

b) It was raised that uniform distribution of loan applications are not happening at the field level. The concerned departments were advised to address the issue.

Action: KVIC, KVIB & DIC

(iv) NRLM

CEO-MPSRLM said that there are many cases of previous year pending with bank branches, which have neither sanctioned nor returned. He suggested that these cases may be treated as new one for current fiscal.

He requested banks to advise their branches to use right product code, while opening account under this scheme.

Action: Concentred Banks

(v) On boarding banks on MP-Online portal

It was informed that only three private banks have on boarded on MP On-line portal for processing the loan applications of DIC. Remaining private sector banks were requested to on-board the same at the earliest.

Action: Private Banks other than ICICI, Axis & Tamilnadu Mercantile Bank

(ii) MFIs participated in the events.

(iii)

a) Banks have disbursed Rs. 19.55 crore (margin money) up to June 30, 2018.

b) It is observed that uniform distribution of loan applications are still not happening at the field level.

(iv) Banks disbursed 9,183 cases of Rs 133 crore upto June 30, 2018. However, 2,353 cases of previous year are still pending with banks for disbursement.

Banks have informed that they have given instructions to their branches to use right product code for NRLM cases.

(v) In addition to ICICI Bank, Axis Bank and Tamilnadu Mercantile Bank, Federal bank, Yes Bank and Karanakata Bank have also onboarded on the MP Online portal.

(vi) PMAY-Urban

(vi) Banks and HFCs have disbursed 11,515 cases as on June 30, 2018 as compared to 9,469 Banks were requested to extend credit under this scheme. during the previous quarter i.e. March 2018. Action: All Bank Out of which, banks have disbursed 2281 cases of Rs. 272 crore under this scheme as on June 30, 2018. 9 Opening of Banking Outlets in villages having population more than 5000 Central Bank of India has operationalized its Banking Outlets manned bv business As of March 31, 2018, out of 47 identified centres, 43 correspondent in the villages Manhad, Goara, centres have been covered. Remaining 4 centres in Rahawali Ubari & Jawasa in Bhind district. Bhind district are to be covered by Central Bank of India **Action: Central Bank of India** 10 **Revamped Lead Bank Scheme** In view of Revamped Lead Bank Scheme of RBI, A little bit improvement has been observed. convener bank of the sub-committees requested to However, it requires more perfection. Details of sub-committee meetings are placed in the agenda collate information/data from various other sources and prepare comprehensive agenda note with data for fruitful discussions. They were also advised to release the minutes of the sub-committee meeting(s) within 7-10 days after the meeting. **Action: Convenor Banks of the Sub-committees** 11 **Financial inclusion** The Principal Secretary, Finance & Commissioner, Mapping of gram panchayats with sub service Institutional Finance stated the need to cover all areas and business correspondents have been Panchayats in the state through business completed. correspondents so that various scholarships to the students, old age pensions, wages to MGNREGA Details are given in the agenda note. workers etc. can be delivered conveniently. **Action: All Banks** 12 **Chief Minister Rural Housing Mission (CMRHM)** The house expressed concern on increasing trends of The matter was discussed in SLBC subcommittee NPA under government sponsored schemes. It was meeting on Recovery. Banks were of the view that mentioned that banks are finding ways to address the the government made state may issue through compromise scheme of respective banks correction/amendment in MoU issue or or set off the account. But, they are unable to do this administrative guidelines for settlement of because there is no such provision in the MoU signed borrower's portion through One Time Settlement with the state government. Additional Chief Secretary, scheme of the respective banks. Panchayat and Rural Development assured banks to look into the matter and come out with a solution.

Action: Panchayat & RD, Govt. of M.P.

AGENDA NO-2 REVIEW OF BANKING DEVELOPMENT IN MADHYA PRADESH Q-1 FY 2018-19

KEY BANKING PARAMETERS OF THE STATE AS ON 30.06.2018

Number in actuals & Outstanding amount in Rs. crores

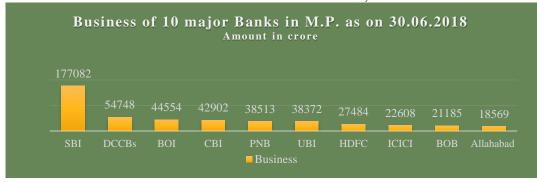
| Sr. | Parameters | Outstanding Amount | | | Y-o-Y V in absolu | ariation | Y-o-Y Variation % | |
|-----|----------------------------------------------------------------------------|--------------------|----------|----------|----------------------|----------|-------------------|--------|
| 51. | Tarameters | Jun-16 | Jun-17 | Jun-18 | Jun-17 | Jun-18 | Jun-17 | Jun-18 |
| 1 | Total number of Branches | 7,299 | 7,259 | 7,426 | -40 | 167 | -0.55 | 2.30 |
| 2 | Total number of ATMs | 8,983 | 9,316 | 9,621 | 333 | 305 | 3.71 | 3.27 |
| 3 | Total Deposits | 2,89,797 | 3,40,488 | 3,68,859 | 50,691 | 28,371 | 17.49 | 8.33 |
| 4 | Total Advances | 2,08,934 | 2,37,792 | 2,73,313 | 28,858 | 35,521 | 13.81 | 14.94 |
| 4a | Credit as per place of utilization | * | * | 7,626 | * | * | * | * |
| 5 | Credit Deposit Ratio | 72.10 | 69.84 | 74.10 | -2.26 | 4.26 | -2.26 | 4.26 |
| 5a | CD Ratio including credit as per place of utilization | | | 76.16 | | | | |
| 6 | Total Business [3+4] | 4,98,731 | 5,78,280 | 6,42,172 | 79,549 | 63,892 | 15.95 | 11.05 |
| | PRIORITY SECTOR ADVANCES | | | | | | | |
| 7 | Agriculture | 66,427 | 85,142 | 92,976 | 18,715 | 7,834 | 28.17 | 9.20 |
| 8 | Crop Loans out of total agriculture | 48,128 | 62,919 | 71,201 | 14,791 | 8,282 | 30.73 | 13.16 |
| 9 | % of Agriculture advances to Total advances [RBI Norm: 18%] | 31.79 | 35.81 | 34.02 | 4.01 | -1.79 | 4.01 | -1.79 |
| 10 | MSME | 36,084 | 40,254 | 47,662 | 4,170 | 7,408 | 11.56 | 18.40 |
| 10a | Credit to Micro Enterprises | 16,420 | 17,389 | 23,634 | 969 | 6,245 | 5.90 | 35.91 |
| 11 | % of credit to micro enterprises to total advances (RBI Norm-7.5%) | 7.86 | 7.31 | 8.65 | -0.55 | 1.33 | -0.55 | 1.33 |
| 12 | Export Credit | 570 | 42 | 123 | -528 | 81 | -92.63 | 192.86 |
| 13 | Education | 1,814 | 1,880 | 1,910 | 66 | 30 | 3.64 | 1.60 |
| 14 | Housing | 18,031 | 19,805 | 19,823 | 1,774 | 18 | 9.84 | 0.09 |
| 15 | Social Infrastructure | 132 | 118 | 177 | -14 | 59 | -10.61 | 50.00 |
| 16 | Renewable Energy | 57 | 480 | 62 | 423 | -418 | 742.11 | -87.08 |
| 17 | Others | 8,431 | 1,326 | 1,945 | -7,105 | 619 | -84.27 | 46.68 |
| 18 | Total Priority Sector Advances [7+10+12+13+14+15+16+17] | 1,31,546 | 1,49,047 | 1,64,678 | 17,501 | 15,631 | 13.30 | 10.49 |
| 19 | % of Priority Sector advances to Total advances [RBI Norm: 40%] | 62.96 | 62.68 | 60.25 | -0.28 | -2.43 | -0.28 | -2.43 |
| 20 | Total Non-Priority Sector Advances | 77,388 | 88,745 | 1,08,635 | 11,357 | 19,890 | 14.68 | 22.41 |
| 21 | Advances to small & marginal farmers | 21,386 | 23,370 | 30,498 | 1,984 | 7,128 | 9.28 | 30.50 |
| 22 | % of advances to small & marginal farmers to total advances [RBI Norm: 8%] | 10.24 | 9.83 | 11.16 | -0.41 | 1.33 | -0.41 | 1.33 |
| 23 | Total NPA | 11,023 | 18,773 | 36,503 | 7,750 | 17,730 | 70.31 | 94.44 |
| 24 | % of NPA to total advances | 5.28 | 7.89 | 13.36 | 2.62 | 5.46 | 2.62 | 5.46 |
| 25 | Advances to Weaker Sections | 42,961 | 46,646 | 57,930 | 3,685 | 11,284 | 8.58 | 24.19 |
| 26 | % of advances to Weaker Sections to total Advances [RBI Norm: 10%] | 20.56 | 19.62 | 21.20 | -0.95 | 1.58 | -0.95 | 1.58 |

*Not available

MAJOR HIGHLIGHTS OF Q-1 FY 2018-19

- 1. Total Business of the Banks increased to Rs.6,42,172 crore as of June 30, 2018 as compared to Rs. 5,78,280 crore as on June 30, 2017 registering y-o-y growth of 11.05%.
- 2. Total Deposits stood at Rs. 3,68,859 crore in June 30, 2018 from Rs. 3,40,488 crore as at June 30, 2017. The year-on-year (y-o-y) growth in aggregate deposits worked out to 8.33% in June 30, 2018 which was lower as compared with that in June 2017 i.e. 17.49%.
- 3. The shares of savings, current and term deposits stood at 39.59 per cent, 7.34 per cent and 53.07 per cent, respectively, in June 2018,
- 4. Gross Advances of the Banks increased to Rs.2,73,313 crore as at June 30, 2018 as against Rs. 2,37,792 crore as at June 30, 2017 registering y-o-y growth of 14.94 %, which is higher than the growth of a year ago i.e. 13.81%.
- 5. Agriculture Advances increased by 9.20% y-o-y to Rs.92,976 crore in June 2018 from Rs. 85,142 crore in June 2017. Agriculture credit is constituting 34.02% of the total credit portfolio as on June 30, 2018.
- 6. MSME Advances stood at Rs. 47,662 crore in June 2018, showing y-o-y growth of 18.40% as compared to 11.56% a year ago.

- 7. The credit-deposit (C-D) ratio of the state increased to 74.10% at the end of June 30, 2018 from 69.84% a year ago. However, actual CD ratio stood at 76.16% as on 30.06.2018 after including the utilization of credit of Rs. 7,626 crore as per "place of utilisation Norm" of RBI.
- 8. Housing Loan portfolio of the Banks under priority sector stood at Rs.19,823 crore as on June 30, 2018, showing marginal increase of 0.09% year on year basis. However, overall housing sector (priority & non-priority) has registered a growth rate of 14.42% y-o-y during June 2018.
- 9. Gross NPA to Gross Advances constrained at Rs. 36,503 crore as on June 2018 as against Rs. 18,773 crore as on June 2017. In percentage terms, it was 13.36 % as on June 30, 2018 as against 7.89 % a year ago.
- 10. Ten Banks State Bank of India, DCCBs, Bank of India, Central Bank of India, Punjab National Bank, Union Bank of India, HDFC Bank, ICICI Bank, Bank of Baroda and Allahabad Bank continued to be accounted for over two-thirds of total business as on June 2018.
- 11.Banks in Madhya Pradesh have a network of 7,426 branches spanning 37%, 31% and 32% in rural, semi-urban and urban & metropolitan areas respectively with 9,621 ATMs as on June 30, 2018.



PERFORMANCE AND SIGNIFICANT DEVELOPMENTS

BANKING FACILITIES

Banking services in the State are covered through a network of 7,426 branches as on 30.06.2018. Of which 7426 (37%), 7426 (31%) and 7426 (32%) branches comprised rural, semi urban & urban branches respectively. Besides brick and mortar branches, banking facilities are being extended by 10,343 business correspondents in 11,864 rural Sub Service Areas.

At the end of June 30, 2018, there were 42 Commercial Banks (CBs), 3 Regional Rural Banks (RRBs), 1 State Cooperative Bank (MPStCB), 38 District Central Cooperative Banks (DCCBs) and 7 Small Finance Banks

(SFBs). Payment Banks viz. FINO and IPPB are also functioning in the state.

In Madhya Pradesh, each bank office serves 10,209 people compared to the all-India average of 9,280 people. However, as per the Sub Service Areas, banking facilities are being provided by bank branch and business correspondents with in the radius of 5 km from each village. Public Sector Banks constitute 57% of the banking network in Madhya Pradesh followed by Regional Rural Banks (18%), Private Sector Banks (12%), Cooperative Banks (11%), and others (2%).

As of June 2018, total number of ATMs in the State increased to 9,621 from 9,316 a year ago.

As on 30.06.2018

All Banks vis-a-vis Commercial Banks

As on 30.06.2018

| Particulars ▼ | All Banks | Commercial Banks |
|---------------------------------|------------|------------------|
| Aggregate Deposits (Lakh) | 36,885,915 | 32,337,044 |
| Bank Credit (Lakh) | 27,331,259 | 22,796,237 |
| Credit Deposit Ratio | 74 | 71 |
| Number of Bank Branches | 7,426 | 5,129 |
| Per Capita Credit (Rs. Actual) | 36,057 | 30,074 |
| Per Capita Deposit (Rs. Actual) | 48,662 | 42,661 |
| Population per Bank Branch | 10,209 | 14,781 |

Population of the State: 7.58 crore

CREDIT OFFTAKE

The Banks in the state continued to accord importance to varied goals under national priorities, including agriculture, micro & small enterprises, micro-credit, weaker sections etc. Banks credit grew at 8.33 percent year-on-year to Rs 3,68,859 crore on June 2018 from Rs 3,40,488 crore in June 2017. Credit expansion by Commercial Banks recorded 12.17% y-o-y growth during June 2018.

AGRICULTURE

Credit flow to agriculture and allied sectors increased to Rs 92,976 crore during June 2018 from Rs 85,142 crore during previous year, recorded 9.20% y-o-y growth. Agriculture credit of Commercial Banks grew by 7.60% y-o-y to reach at Rs 58,955 crore.

The share of agriculture term loan to total agricultural credit was 23.72% during current quarter. However, it was 32.52% for the Commercial Banks as of June 2018, which is slightly more than the minimum Norm of 32% for the country.

MSMEs

Micro Small and Medium Enterprises have shown growth of 18.40% as on June 30, 2018, on a year-on-year basis, above from 11.56% last year. Annual growth rate of micro enterprises was 35.91% during June 2018 quarter.

EDUCATION


Education loans under priority sector (Up to Rs 10 lakh) has shown 1.60% growth over previous year during June 2018. However, it was 42.93% for the loans above Rs. 10 lakh.

HOUSING

As of June 2018, housing loans under priority sector has shown 0.09% marginal growth over previous year. This is due to housing loans portfolio of State Bank of India under priority sector reduced by Rs. 1,228 crore during June 2018 from the previous year . However, overall housing sector (priority & non-priority) has registered yo-y growth rate of 14.42%.

Housing Loans

Amount in crore



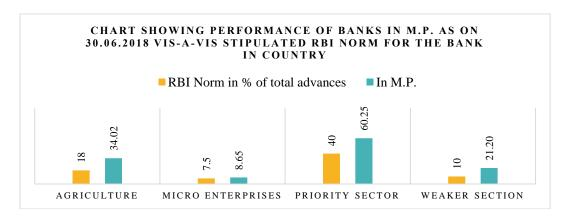
Recently, the housing loan limits for eligibility under priority sector lending has been revised by RBI to Rs 35 lakh in metropolitan centres (with population of ten lakh and above) from Rs 25 lakh and Rs 25 lakh in other centres

from Rs 20 lakh, provided the overall cost of the dwelling unit in the metropolitan centre and at other centres does not exceed **Rs 45** lakh and **Rs 30 lakh respectively.** Earlier it was Rs 35 lakh and Rs 25 lakh for metropolitan and other centres respectively.

Further, the existing family income limit of Rs 2 lakh per annum for the purpose of construction of houses for Economically Weaker Sections (EWS) and Low Income Groups (LIG), is revised to Rs 3 lakh per annum for EWS and Rs 6 lakh per annum for LIG, in alignment with the income criteria specified under the Pradhan Mantri Awas Yojana.

RBI NORM VIS-À-VIS PERFORMANCE OF BANKS IN MADHYA PRADESH AS ON JUNE 30, 2018

- Priority Sector advances were 60.25% of total credit. Which is more than the stipulated RBI Norm of 40% for the Banks.
- Agriculture credit was 34.02% of total credit. Which is above the RBI Norm of 18%.
- Credit to micro enterprises under MSME was 8.64% of the total advances higher than the RBI Norm of 7.5%.
- Advances to weaker sections was 21.20% of the total credit. Which is higher than the RBI Norm of 10%



This agenda is placed for discussions

PERFORMANCE OF COMMERCIAL BANKS IN MANDHYA PRADESH VIS-À-VIS COUNTRY

Outstanding amount in crore

| | | | | | | | Catsu | mams amo | unt in crore | , | |
|----|-------------------------|--------------------|----------|----------|-----------------|--------|--------------------|-----------|--------------|-----------------|--------|
| | | MADHYA PRADESH | | | | | COUNTRY* | | | | |
| SR | SECTOR | Outstanding Amount | | | Y-o-Y Variation | | Outstanding Amount | | | Y-o-Y Variation | |
| | | Jun-16 | Jun-17 | Jun-18 | Jun-17 | Jun-18 | Jun-16 | Jun-17 | Jun-18 | Jun-17 | Jun-18 |
| 1 | Agriculture & Allied | 48,788 | 54,790 | 58,955 | 12.30 | 7.60 | 9,04,400 | 9,71,852 | 10,35,461 | 7.46 | 6.55 |
| 2 | MSME | 35,133 | 39,174 | 44,870 | 11.50 | 14.54 | 26,46,900 | 26,18,500 | 26,41,700 | -1.07 | 0.89 |
| 3 | Education | 1,735 | 1,793 | 1,821 | 3.34 | 1.56 | 59,900 | 58,200 | 56,300 | -2.84 | -3.26 |
| 4 | Housing | 16,318 | 17,801 | 17,616 | 9.09 | -1.04 | 3,47,300 | 3,57,100 | 3,73,900 | 2.82 | 4.70 |
| 5 | Priority Sector | 1,10,485 | 1,15,449 | 1,25,034 | 4.49 | 8.30 | 22,58,825 | 23,49,190 | 24,97,515 | 4.00 | 6.31 |
| 6 | Total Credit | 1,86,816 | 2,03,227 | 2,27,962 | 8.78 | 12.17 | 66,47,840 | 69,27,914 | 76,94,894 | 4.21 | 11.07 |
| 7 | Weaker Section | 34,217 | 34,429 | 41,971 | 0.62 | 21.91 | 4,92,703 | 52,5772 | 5,76,546 | 6.71 | 9.66 |

^{*}Source- https://www.rbi.org.in/scripts/BS PressRelease

OBSERVATIONS:

- On y-o-y basis, performance of Commercial Banks in Madhya Pradesh was higher than the country in all above mentioned sectors except housing as on June 2018.
- Total credit of commercial banks in the state increased by 12.17 percent y-o-y in June 2018 as compared with an increase of 11.07 percent in the country.
- On a year-on-year (y-o-y) basis, credit by Commercial Banks in Madhya Pradesh to agriculture and allied sectors increased by 7.60% in June 2018 as compared with an increase of 6.55% by Commercial Banks in the country.
- There was a robust y-o-y growth under MSME sectors in Madhya Pradesh as compared to growth in the country.

- While education sector in the country has shown negative growth y-o-y, there was a growth of 1.56% in the state.
- There was a y-o-y growth of 8.30% under priority sector in the state as compared to growth of 11.07% in the country.
- Housing under priority sector has shown negative y-o-y growth in the state, due to change in the classification of housing loans by State Bank of India for priority and non-priority. Other commercial banks in the state have shown positive growth y-o-y in the first quarter of current fiscal except Bank of Maharashtra, Corporation Bank, Axis Bank, HDFC Bank etc.

The agenda is placed for discussion.

MICRO FINANCE INSTITUTIONS IN MADHYA PRADESH-AN OVERVIEW

MICRO FINANCE

Microfinance, involving extension of small loans and other financial services to low income groups, is a very important economic conduit designed to facilitate financial inclusion and assist the poor to work their way out of poverty. It has the potential to fill the critical gap left by formal financial institutions in providing financial services to low income groups.

Microfinance plays three critical roles in development. Firstly, it enables the very poor households to meet their most basic needs and protect/hedge against risks. Secondly, concomitantly associated with it is economic improvements in households' welfare. Thirdly, by supporting women's economic participation it helps to empower women and promote gender equity.

However, microfinance cannot be as a panacea for poverty reduction, when properly harnessed, it can make sustainable contributions through financial investment leading to the empowerment of people, which in turn promotes confidence and self-esteem, particularly for women.

MFI model comprising of various entities, such as, nonbanking financial companies (NBFCs), non-governmental organisations (NGOs), trusts, cooperatives, etc. has also been growing significantly in the recent years.

Reserve Bank had constituted a Committee (Chairman: Shri Y H Malegam) to study issues and concerns in the MFI sector. The Committee examined the issues and made recommendations to address the concerns. Some of the significant recommendations are as under:

i. creation of a separate category of NBFCs operating in the microfinance sector to be designated as NBFC-MFIs.

- ii. imposition of a margin cap and interest rate cap on individual loans:
- iii. requirement of transparency in interest charges;
- iv. lending by not more than two MFIs to individual borrowers;
- v. creation of one or more credit information bureaus;
- vi. establishment of a proper system of grievance redressal procedure by MFIs;
- vii. creation of one or more "social capital funds";
- viii. continuation of categorisation of bank loans to MFIs, complying with the regulation laid down for NBFC-MFIs, under the priority sector, etc.

MICRO FINANCE INSTITUTIONS NETWORK

Micro Finance Institutions Network (MFIN) is the self-regulatory organization (SRO) for the Indian Microfinance industry. It was established in December 2009 with the sole purpose of promoting the key objectives of Microfinance in India and establishing guidelines for responsible lending and client protection in the Microfinance industry. MFIN aims to be an engine of inclusive growth for the vast un-served segments of the population, by facilitating access to inclusive financial services in a responsible and transparent manner.

Currently MFIN consist of 51 members of the leading NBFC-MFIs (Non-Banking Financial Companies – Micro Finance Institutions) as primary members along with 40 associates (Small Finance Banks, NBFCs, BCs etc.) under the self-regulatory framework stipulated by the RBI. The associates also include institutions such as credit rating agencies, funders, social funders, Insurance companies, bringing in enhanced accountability, information sharing, and transparency.

In Madhya Pradesh, 21 NBFC-MFIs and 12 Associate members including 4 Commercial Banks, 7 Small Finance Banks and other companies are servicing around 22 lakh clients. They have disbursed nearly Rs. 4,772 crore through a network of 966 Branches during financial year 2017-18.

| FY | No. of NBFC- | Gross Loan Portfolio | Clients (No. in | Branches (No.) | Loan Disbursed | Loan Disbursed | Average loan |
|---------|-----------------|-------------------------|--------------------|----------------|-------------------|-------------------|-----------------|
| | MFIs | (crore) | Lakh) | | (Crore) | (No.) | amount (Rs) |
| 2016-17 | 19 | 2,492 | 19 | 829 | 2,940 | 14,64,220 | 20,081 |
| 2017-18 | 20 | 3,898 | 22 | 966 | 4,772 | 20,15,462 | 23,677 |

The Government of India and the RBI have recognized the strength of the regulated microfinance sector by granting Small Finance Bank Licenses to eight NBFC-MFIs. This will enable the sector to offer the complete bunch of financial services to the needy and leverage the core strength of the sector.

While the SFB licenses are on tap licenses, it is a direction for the existing MFIs to explore various options to deliver a variety of financial services which best suits the needs of the end client. The government also recognized the strength of the microfinance institutes in reaching out to the underserved segment of the society and partnered with them to be a vehicle of the Prime Ministers Mudra Yojana. As a result, NBFC-MFI sector emerged as the largest contributor to the Shishu category of loans under the PMMY. During current financial year MFIs have disbursed a sum of Rs 1,069 crore to 3,94,923 beneficiaries under Mudra loans up to June 2018.

MFIs WORKING IN MADHYA PRADESH AS ON 05.04.2018

| Sr. | Name of the MFI | Sr. | Name of the MFI |
|-----|----------------------------------------|-----|------------------------------------|
| 1 | Annapurna Microfinance Private Ltd. | 18 | Spandana Sphoorty Financial Ltd. |
| 2 | Arohan Financial Services Pvt Ltd | 19 | Svatantra Microfin Private Limited |
| 3 | Asirvad Micro Finance Limited | 20 | S.V. Credit line Private Limited |
| 4 | Belstar Investment and Finance Pvt Ltd | 21 | Svasti Microfinance Pvt Ltd |
| 5 | Bharat Financial Inclusion Limited | 22 | Basix Sub K |
| 6 | Credit Access Grameen Limited. | 23 | BSS Microfinance Pvt Ltd |
| 7 | Fino Finance Pvt. Ltd | 24 | Kamal Fincap Pvt Ltd (BC of Yes |
| | | | Bank) |
| 8 | Fusion Microfinance Pvt Ltd | 25 | L & T Finance Ltd. |
| 9 | Light Microfinance Pvt Ltd | 26 | Fullerton India Credit Company Ltd |
| 10 | MSM Microfinance Pvt Ltd | 27 | MAS Financial Services Ltd. |
| 11 | Muthoot Microfin Ltd. | 28 | New Opportunity Consultancy Pvt |
| | | | Ltd |
| 12 | Namra microfinance Ltd | 29 | SAGGRAHA Mgmt. Services Pvt. |
| | | | Ltd. |
| 13 | Pahal Financial Services Pvt Ltd | 30 | Axis Bank |
| 14 | Satin credit care Network Ltd. | 31 | Yes Bank |
| 15 | Satya Microcapital Ltd | 32 | Indusind Bank |
| 16 | Share Microfin Ltd | 33 | IDFC Bank |
| 17 | Sonata Finance Pvt Ltd | | |

KEY CHALLENGES -

- Since microfinance activities are mostly a door step service and timely collection of the dues is important for the sustainability of the JLG modal, cash handling being integral to the service, there have been instances of MFIs being wrongly perceived as deposit taking chit fund companies resulting in police action on the employees of the MFIs and notices for closure of the Branch. The state government and the RBI have been very helpful but there remains a need of regular sensitization of the key officials and police officers.
- There have been a lot of instances of non-registration of FIR in relation to the cases of Loot and snatching at various parts of the state. Similarly, non-registration of FIR in relation to the complaints by the financial institutions against fraudulent staff with documentary evidence has also resulted in negative impact on the credit score of the victim clients.
- Inability of the media to understand the sector sometimes results in framing the sector in grey light. The information about the regulatory

- aspect of the microfinance and the client protection mechanisms adopted by the industry needs to be percolated to the lowest levels of stakeholders related to the financial inclusion.
- Key stakeholders including the researchers, academicians and media need to understand that private institutions have also supplemented the financial inclusion and credit linkage efforts of the government initiated through the SHG bank linkage models.

At a time when financial inclusion is at the centre stage of the regulatory landscape, the last mile connectivity provided by the MFIs has to be leveraged upon, to include the hitherto financially excluded. There is a fair degree of opportunity to build long-term sustainable business around microfinance. Balancing the interests of the vulnerable borrowers as also the microfinance institutions; effective regulations, well calibrated transition time and some breathing space to the institutions could help the microfinance sector to turn around, expand and help achieve inclusive growth.

This agenda is put up for information.

SMALL FINANCE BANKS & PAYMENT BANKS IN MADHYA PRADESH AN OVERVIEW

SMALL FINANCE BANKS

Small Finance Banks and payments banks are differentiated banks; with the common objective of furthering financial inclusion. While small banks provide a whole suite of basic banking products, such as, deposits and supply of credit, but in a limited mode, payments banks provide a limited range of products, such as, acceptance of demand deposits and remittances of funds, but will have a widespread network of access points particularly to remote areas, either through their own branch network or through Business Correspondents (BCs) or through networks provided by others. They add value by adapting technological solutions to lower costs.

SCOPE OF ACTIVITIES FOR SFBs

 The small finance banks shall primarily undertake basic banking activities of acceptance of deposits and lending to

- unserved and underserved sections including small business units, small and marginal farmers, micro and small industries and unorganised sector entities.
- There will not be any restriction in the area of operations of small finance banks
- The minimum paid-up equity capital for small finance banks shall be Rs. 100 crore
- The small finance banks will be required to extend 75 per cent of its Adjusted Net Bank Credit (ANBC) to the sectors eligible for classification as priority sector lending (PSL) by the Reserve Bank of India.
- SFBs have to maintain Cash Reserve Ratio (CRR) and Statutory Liquidity Ratio (SLR) as per RBI norms.
- At least 50 per cent of its loan portfolio should constitute loans and advances of up to Rs 25 lakh. Etc.

STATUS IN MADHYA PRADESH AS ON JUNE 30, 2018

Amount in crore

| Sr. | Bank | | NO. | OF BRANC | | BUSINESS | | | |
|-----|----------|-------|---------------|----------|-------|----------|----------|--------|---------------------------|
| | | Rural | Semi Urban | Urban | Total | ATM | Deposits | Credit | Per Branch Business |
| 1 | AU | 0 | 16 | 21 | 37 | 37 | 502 | 1788 | 61.90 |
| 2 | Equitas | 5 | 4 | 16 | 25 | 20 | 553 | 301 | 34.15 |
| 3 | Fincare | 0 | 0 | 1 | 1 | 1 | 11 | 0 | 11.18 |
| 4 | Jana | 0 | 3 | 6 | 9 | 0 | 3 | 510 | 57.01 |
| 5 | Suryoday | 0 | 0 | 22 | 22 | 1 | 56 | 94 | 6.81 |
| 6 | Ujjivan | 0 | 1 | 1 | 2 | 2 | 6 | 61 | 33.6 |
| 7 | Utkarsh | 26 | 3 | 4 | 33 | 3 | 140 | 135 | 8.32 |
| | Total | 31 | 27 | 71 | 129 | 64 | 1271 | 2889 | 32.25 |

As per the directives of Reserve Bank of India, Small Finance Banks is a part of the credit planning exercise from the financial year 2018-19 under Lead Bank Scheme. Accordingly, in the respective locations, they need to be participated in various fora of the lead bank scheme i.e. SLBC, DLCC/DLRC and BLBC as

a regular member from the first quarter of 2018-19.

Implementing agencies of government sponsored schemes may assign the target to these banks as per their eligibility to finance.

PAYMENT BANKS

In the State, FINO payment bank and India Post payment Bank are operational. Brick and mortar presence is not necessary for the payment Banks. Due to technological advancement, they provide services through Digital platform.

SCOPE OF ACTIVITIES

- Acceptance of demand deposits-Payments bank will initially be restricted to holding a maximum balance of Rs. 1,00,000 per individual customer.
- Issuance of ATM/debit cards-Payments banks, however, cannot issue credit cards.
- Payments and remittance services through various channels.
- Business Correspondents (BC) of another bank, subject to the Reserve Bank guidelines on BCs.

- Distribution of non-risk sharing simple financial products like mutual fund units and insurance products, etc.
- The payments bank cannot undertake lending activities.

WHAT CAN PAYMENT BANKS DO?

- Offer internet banking, sell mutual funds, insurance and pensions.
- Have business correspondents and ATMs.
- Offer bill payment service for customers
- They can enable transfers and remittances from a mobile phone.
- They can offer forex services.
- They can provide forex cards to travellers, usable as debit or ATM card all over India.
- They can also offer card acceptance mechanism to third parties.

| WHO PAYMENTS BANKS | SMALL BANKS |
|-------------------------------------------------------------------------------------------------------------------------------------------------------------------------------------------------------------------------------------------------------------------------------------------------------------------------------------------------|-----------------------------------------------------------------------------------------------------------------------------------------------------------------------------------------------------------------------------------------------------------------------------------------------------------------------|
| > Prepaid card issuers, telecom companies, NBFCs, business correspondents, supermarket chains, corporates, realty sector co-ops & PSUs | Individuals/professionals with 10 years experience in finance, NBFCs, microfinance cos, local area banks |
| WHAT THEY MUST DO Have a minimum capital of Rs 100cr Maintain 75% of deposits in govt bonds Maintain 25% of deposits in other banks Have at least 26% investment by Indians Get listed if net worth crosses Rs 500cr Have 25% of branches in unbanked areas Be fully networked and technology driven Have Rs 1 lakh cap for deposits in one a/c | Have a minimum capital of Rs 100cr Extend 75% of loans to priority sector Have 25% of branches in unbanked areas Maintain reserve requirements Cap loans to individuals and groups at 10% and 15% of net worth Have a business correspondent network |
| WHAT THEY CAN DO Offer internet banking Sell mutual funds, insurance, pensions Offer bill payment service for customers Have ATMs and business correspondents (BC) Can function as BC of another bank | Sell forex to customers Sell mutual funds, insurance, pensions Can convert into a full-fledged bank Expand across the country |
| WHAT THEY CAN'T DO Offer credit cards Extend loans Handle cross-border remittances Accept NRI Deposits | > Extend large loans > Float subsidiaries > Cannot deal in sophisticated financial products |

FINO PAYMENT BANK

FINO has **78 branches** and more than 5000 Customer Service points (CSP) in the state. The bank has more than 1.20 lakh customer base in the state as on August 2018. The bank also offers health benefit and insurance products to their customers.

INDIA POST PAYMENT BANK (IPPB)

- Hon'ble Prime Minister launched India post payment Bank on 1st September 2018 with a view to provide banking and financial services to people in rural areas.
- India Post Payments Bank (IPPB) has opened 42 branches in MP Circle

- covering more than 80% districts of the State in one go.
- All IPPB Branches are situated in Post Office premises.
- All 8276 Post Offices (Head Post office, Sub Post office & Branch Post Office) in MP Circle will work as Access Points (APs) of IPPB under RBI's Bank-BC model.
- All 42 Branches of IPPB in MP are already live with 210 Access Points as on 01-Sep-2018.
- IPPB has on-boarded Total 57,825 SB accounts & 600 current accounts in 42 Branches having balance of Rs.11.09 lakhs as on 10.09.2018.

Future Rollout Plan of IPPB for Madhya Pradesh State is as below-

| Roll Out Plan | IPPB Branch | Head Post Office | Sub Post Office | Branch Post Office | Total no. of Access Point Mapped | Actual/Proposed go-live Date |
|----------------------------------------------------------------|----------------|---------------------|--------------------|--------------------------|----------------------------------|---------------------------------|
| Launch Access point (5 Per Branch) | 42 | 40 | 45 | 125 | 210 | 01.09.2018 |
| Access Points Roll out priority Wave 1 (10%) | - | 3 | 127 | 695 | 825 | 30.09.2018 |
| Access Points Roll out priority Wave 2 (30%) | - | NA | 336 | 2,146 | 2,482 | 31.10.2018 |
| Access Points Roll out priority Wave 3 (30%) | - | NA | 244 | 2,238 | 2,482 | 30.11.2018 |
| Access Points Roll out priority Wave 4 (28%) (Remaining) | - | NA | 224 | 2,053 | 2,277 | 31.12.2018 |
| Total | 42 | 43 | 976 | 7,257 | 8,276 | 31.12.2018 |

This agenda is put up for information.

INVESTMENT CREDIT IN AGRICULTURE SECTOR

STATUS AS ON 30.06.2018

Loans to agriculture and allied activities showed a growth of 9.20% as on June 30, 2018, on a year-on-year basis. While production credit has shown y-o-y growth rate of 13.16% during June 2018, investment credit has shown a negative growth of 2.02% during current quarter.

There were nearly 92.97 lakh agriculture credit accounts with the banks as on June 30, 2018 with the average size of credit at Rs. 1.10 lakh. Of which, Commercial Banks, Regional Rural Banks, Cooperative Banks and Small Finance Banks had average size of credit at Rs. 1.96 lakh, 1.33 lakh, 0.55 lakh and 0.38 lakh respectively.

Outstanding amount in crore



AGENCY WISE STATUS AS ON JUNE 30, 2018

Outstanding amount in crore

| Aganan | _ | ulture edit | Produ | | Investment Credit | | Investment Cred variation Y-o-Y | |
|----------------------|--------|----------------|--------|--------|----------------------|--------|---------------------------------|----------|
| Agency | Cre | eun | Cro | edit | Cre | Credit | | % |
| | Jun-17 | Jun-18 | Jun-17 | Jun-18 | Jun-17 Jun-18 | | Jun-18 | Jun-18 |
| Public Sector Banks | 44,238 | 45,723 | 31,204 | 33,678 | 13,033 | 12,045 | -988 | -7.58 |
| Private Sector Banks | 10,553 | 13,232 | 4,713 | 6,106 | 5,840 | 7,126 | 1,287 | 22.03 |
| Regional Rural Bank | 7,193 | 7,596 | 6,479 | 6,847 | 714 | 749 | 36 | 4.98 |
| Cooperative Bank | 23,159 | 25,933 | 20,523 | 24,562 | 2,636 | 1,371 | -1,265 | -48.00 |
| Small Finance Banks | 0 | 492 | 0 | 8 | 0 | 484 | 484 | 0.00 |
| Total | 85,142 | 92,976 | 62,919 | 71,201 | 22,223 | 21,775 | -447 | -2.01 |

Total institutional credit to agriculture and allied sector during current quarter has grown at an annual growth rate of 9.20 %. However, the share of term credit in total agriculture credit was only at around 23.42 % as on June 2018, below the national average of 32%. It is clear that there is a gap of investment credit, requiring a large increase in credit to facilitate capital formation in agriculture and to achieve the stipulated growth rate/doubling the farmers' income by 2022.

The continued higher proportion of short-term credit could probably be due to the relatively higher comfort level of those who demand and those who supply credit. Since expenditure on inputs is inevitable to sustain their agricultural operations, irrespective of weather conditions obtaining in the field, farmers prefer to borrow short-term credit as it provides them necessary control over resources through continued liquidity.

The present trend indicates that cooperative banks and public sector banks need to shoulder the responsibility of supporting investment in

CONSTRAINTS ON INVESTMENT

Major factors constraining growth in investment include:

- i. Declining public sector investment;
- ii. Limited credit absorptive capacity;
- iii. Limited infrastructure for agro processing, storage, warehousing, value addition and marketing;
- iv. Weather aberrations and output price fluctuations and
- v. Lack of effective mechanism to develop technical skill under agriculture sector.

Besides the above, the following factors in particular affect the banking institutions in deployment of investment credit.

- a) Issues related to credit worthiness
- b) Increasing non-performing assets and potential NPA under agriculture sector. NPA under agriculture sector was 11% of the total portfolio as on June 30, 2018 in the State.
- c) Non availability of credit history of majority of the farmers etc.

SUGGESTIONS

Legal Provisions of creation of Bank's charge on land records- Presently, banks are finding themselves difficult to ascertain multiple finance on the same agriculture land. A new project for creation of bank's charge on the land record electronically has to be started in Madhya Pradesh. It is proposed that banks would be given a chance to apply bank's charge

agriculture. At the same time cooperative banks would need to be appropriately strengthened to provide investment credit to the farmers.

on the existing loanee (if not reflects on-line). It would enable banks to lend to those with good track record and provides a strong deterrent to wilful default.

Legal support for recovery- Poor recovery of loans and increasing NPAs and potential NPA not only affect financial health of the credit institutions, but also arrest the flow of funds to various sectors. While farmer-borrowers need to be educated about the real benefits arising out of loan facilities provided by banks, the banks should, on their part, take steps to provide adequate and timely credit in order to ensure proper end use of funds.

The role of State Governments has been repeatedly emphasized to strengthen in the Public Demand/Revenue Recovery Act and extend all possible help to banks in their recovery efforts. The Government may also take recourse to the services of outsourcing agency for recovery under pending RRCs on commission basis.

Improving credit absorption capacity-Increase in credit flow in a given area depends on credit absorption capacity, which in turn depends on supporting infrastructure in the form of connectivity, and other linkages including market related linkages etc. Such infrastructure gaps need to be identified for financing.

Reforms in agricultural marketing- The need for appropriate investments in market cannot be underestimated as they will continue to be the biggest stumbling block for productive and sustainable investments in agriculture. Weak marketing links often deny farmers their due share in price, thereby adversely affecting their cash flows.

Capacity building of credit institutions by NABARD- Proper appraisal and close

monitoring result in efficient project management, cost saving and better impact. NABARD may take special steps to facilitate capacity building of credit institutions in appraisal skill.

Sharing the pool of technical expertise-NABARD has prepared area specific model bankable projects and forwarded the same to banks and also available on the website of SLBC for their use. All rural/semi urban branches of banks may not possess the technical expertise to evaluate and appraise different types of projects in agriculture. In that case, there will be a need to create an arrangements for sharing of a pool of available technical knowledge at the district level, who could facilitate identification and formulation of projects. The technical personnel could be involved in project formulation and credit plan preparation.

Strengthening infrastructure- The State Governments efforts in strengthening infrastructure need to be stepped up. In the state, where agriculture production base has been established and agriculture is diversified, promotion of public private partnership model for building infrastructure needs to be encouraged.

Reorient R & D activities- In the changing agricultural environment, R & D in agriculture needs to be demand driven, with involvement of farmers in technology development. While public sector should continue to play a catalytic role the entire R & D process could be made more pluralistic by involving public, private farmers organizations, voluntary sector and banks. There is a need to refocus R & D agenda from crop centric research.

Synchronisation of State Government's initiative with banks- The State has shown a tremendous growth rate of around 14.2% per annum during last few years. The state has formulated many favourable policies for the farmers. There is a need to synchronize the Government's initiative with banks for capital formation in agriculture.

Incentive for high tech agriculture- The state government may consider to provide incentive to those farmers to shift to high tech agriculture from the conventional methods.

Increasing public sector investment- Public sector investment is required for creation of the necessary infrastructure, which enables private investment to acquire new assets or to use existing assets more efficiently. For instance, public investments in major and medium irrigation projects facilitate transformation of rainfed farming into irrigated farming, resulting in adoption of better technology which is more input intensive, thereby enhancing income. This boosts the farmers' pent up demand for agriculture implements, farm machinery, milch and draft animals substantially. This happens not in one shot, but it is a continuous process which extends over the life of the asset.

Capital formation in agriculture will help in improving the stock of equipment, tools and productivity of natural resources, which in turn enables farmers to use their resource more productively. Creation of capital goods, thus, is necessary for raising productivity of existing resources and realising long term growth potential.

This agenda is put up for discussion.

PENSION APKE DWAR SCHEME

PENSION PAYMENT TO SOCIAL SECURITY PENSIONERS

During 168th SLBC meeting held on 30.05.2018, Hon'ble Chief Minister of the State suggested to work out the modalities of door step pension payment to old age beneficiaries etc. by BCs at least one day in a month at Gram Panchayat. It was proposed to form a special committee of SLBC on business correspondents to implement door step pension payment and monitor the activities of business correspondents. Accordingly, a committee has been formed comprising of the following:

Chairman- Principal Secretary, Social Justice & Disability Welfare, Govt. of M.P.

Members-

- a) Principal Secretary, Tribal Affairs
- b) Commissioner, Directorate of Institutional Finance
- c) Regional Director, Reserve Bank of India
- d) Convener, SLBC- Member Secretary
- e) Chief Post Master General

- f) Chief General Manager, State Bank of India
- g) General Manager, Union Bank of India
- h) General Manager, Bank of Baroda
- i) General Manager, Punjab National Bank
- j) General Manager, Allahabad Bank
- k) Zonal Manager, Bank of India

Six meetings of this committee have been conducted so far up to 12th September 2018. Shri Ashok Shah, Principal Secretary, Social Justice and Disability Welfare, Govt. of Madhya Pradesh and the Chairman of the committee during its first meeting held on 29th June 2018 mentioned that the state government is operating through "Single Click Scheme" for Elder persons, wherein around 35 lakh beneficiaries are receiving financial assistance from the state government through Direct Benefit Transfer. He mentioned that these people belong to vulnerable group of our society and it is hard to imagine what kind of trouble these peoples are facing day to day due to non-availability of banking services within their reach. He urged upon the bankers to do some efforts towards such people to provide easy access to the banking services at their doorstep.

The major highlights of the deliberations held during the meetings are as mentioned below:

1. Commencing door step pension payment on a pre-determine day

Initially, pilot project was started in 7 districts namely Alirajpur, Datia, Khandwa, Mandla, Satna, Sidhi, Umaria districts on 7th August 2018. In Seoni district, it was started on 13th August 2018. These districts were monitored by Bank of Baroda, Punjab National Bank, Bank of India, Central Bank of India, Allahabad Bank, Union Bank of India, State Bank of India and Postal Department respectively.

After successful run of the pilot project, the committee decided to roll out such facility (Pension Apke Dwar) in all 51 districts on 7th of every month from September 2018 onwards. In case of holiday on 7th, pension will be distributed on previous working day. All the gram panchayats have been mapped with respective sub service areas of the banks. Pension has been distributed by the business correspondents and the respective branches as per mapping.

2. Shifting beneficiary's accounts to Post Offices from Banks

Initially, many accounts of such beneficiaries were shifted to the banks from post offices due to not having core banking facility in post offices. Assistant Director-Postal Department informed the house that now all post offices, sub-post offices are enabled with core banking solution and there are around 7,000 post offices in the state. It has been decided to again shift accounts from Banks to post office wherever post offices are near the beneficiary's village instead of BC or Bank Branch point.

3. Making all BC points functional

There are 11,864 Sub Service Areas (SSAs) and more than 10,000 business correspondents in the state. Banks were requested to ensure that all BC points are functional.

- All inactive BCs to be activated/replaced by banks 30th September 2018.
- Women SHG members would be given priority to be deployed as BCs.
- Banks should create a robust BC monitoring mechanism.

4. Deployment of additional BCs

It was observed that some banks had already appointed additional BC outside

their sub service areas. In conformity with DFS, GOI letter F.No-21(23)//2014-FI (Mission)(347323) dated 17.05.2018 on deployment of additional BC, the committee was of the view that it would be scientific and practical to deploy additional BCs by banks after getting the report on gap analysis.

5. Felicitation of good BCs

The Chairman mentioned that good BCs in each district will be felicitated by the department.

Action points for the Banks -

- Keeping readiness of the BC locations.
- Maintaining adequate cash at BC locations and base branch on 7th day of every month.
- Banks/BCs to know about the number of pensioners in each gram panchayat for efficient management of required cash.
- Keeping liasoning with the respective department at district/gram panchayat level.
- Banks to submit progress report by the next day of pension payment to SLBC.
- Activation of inactive BCs so that all SSAs can be served.

BANKS HAVING INACTIVE BCS AS ON 12.09.2018

| Sr. | Bank | No. of | BC | Active | Inactive |
|-----|------------------------------------|--------|----------|--------|----------|
| No | | SSAs | required | BCs | BCs |
| 1 | State Bank of India | 2,884 | 2,779 | 2,511 | 268 |
| 2 | Madhyanchal Gramin Bank | 1,474 | 1,173 | 953 | 220 |
| 3 | Bank of India | 950 | 950 | 832 | 118 |
| 4 | Central Madhya Pradesh Gramin Bank | 1,461 | 1,289 | 1,172 | 117 |
| 5 | Narmada Jhabua Gramin Bank | 938 | 700 | 583 | 117 |
| 6 | UCO Bank | 281 | 249 | 200 | 49 |
| 7 | Punjab National Bank | 520 | 409 | 376 | 33 |
| 8 | Bank of Baroda | 205 | 159 | 148 | 11 |
| 9 | Corporation Bank | 27 | 21 | 14 | 7 |
| 10 | Central Bank of India | 1,197 | 1,016 | 1,012 | 4 |
| 11 | Indian Overseas Bank | 23 | 17 | 13 | 4 |
| 12 | Syndicate bank | 76 | 69 | 66 | 3 |
| 13 | Other Banks | 1,828 | 1,786 | 1,786 | 0 |
| | Total | 11,864 | 10,617 | 9,666 | 951 |

This agenda is put up for discussion.

GAP ANALYSIS FOR DEPLOYMENT OF ADDITIONAL BUSINESS CORRESPONDENTS

During PMJDY campaign in 2014, all 54, 903 villages including 23,043 Gram Panchayats in the State have been mapped with 11,864 Sub Service Areas in such a way that people can avail CBS enabled banking facilities either through bank branch or through business correspondents within 5 km radius. A Sub service area is catering to 1000-1500 households located in one or more than one villages/gram panchayats. Of late, it has been observed that there are some gap in some of the locations.

SLBC has mapped all the gram panchayats with respective sub service areas and mapped

the BCs. The State government has also issued a letter to all District Collectors to identify such locations (if any) where people have to travel more than 5 km for getting banking facilities. So that, additional BCs can be deployed in such locations in conformity with the Department of Financial Services letter F.No-21(23)//2014-FI (Mission)(347323) dated 17.05.2018. SLBC has already shared a matrix with the state government and the LDMs for mapping gram panchayats. However, the task is yet to be completed.

The matter is placed for discussion.

DIRECT BENEFIT TRANSFER TO MGNREGA WORKERS

There are 67.95 lakh family job card holders and 159.18 lakh MGNREGA workers in Madhya Pradesh. Wages are being paid directly in the account using account number and IFSC code or through Aadhaar enabled payment systems (AEPS). Govt. of India has mandated to migrate entire wage payment to Aadhaar Payment Bridge System (APBS). The nodal agency MPSEGC (Madhya Pradesh State Employment Guarantee Council) expressed that large number of workers' accounts are to be seeded for APBS and the new individual accounts to be opened.

1. Conversion of Joint accounts into individual accounts

A large number of workers draw the wages through the account of the family head. In view of AEPS payment, individual account of the beneficiary needs to be opened. Opening of large number of individual accounts through branches is a cumbersome task and it won't be possible to open new individual accounts in a given period of time. Therefore, the Govt. has decided for opening of such accounts through business correspondent's channel.

For this purpose, the Govt. of Madhya Pradesh in coordination with banks has decided to start pilot project for opening of individual account of MGNREGA workers in two blocks namely Nainpur and Narayanganj of Mandla district. After successful completion of the task and lesson learnt from this project, the process will be roll out in the entire state.

2. Rejection of FTO

Of late, it has been observed that many FTOs (Fund Transfer Orders) are getting rejected due to several reasons. It is gathered that main reasons of rejection are inactive Aadhaar, joint accounts of the beneficiary, inactive/dormant account etc. The rejection reasons are already standardized by NPCI. Banks need to parameterize rejection reasons in their CBS in-line with NPCI and they should convey the same to their field functionaries as well as customer for rectification

3. Crediting DBT into inoperative/dormant account

As per RBI Circular no. DBOD. No. Leg.BC.34/09.07.005/2008-09 dated August 22, 2008 on unclaimed deposits/inoperative accounts, a savings or current account should be treated as inoperative/dormant if there are no transactions in the account for over a period of two years.

State Governments had expressed difficulties in crediting DBT into accounts opened for the benefits under various Central/State Government schemes but had been classified as dormant/inoperative due to non-operation of the account for over two years.

Keeping the above in view, RBI vide Circular no. RBI /2013-

14/262/DBOD.No. Leg. BC.53 / 09.07.005/2013-14 dated September 17, 2013 advised banks that they may allot a different "product code" in their CBS to all such accounts opened by banks so that the stipulation of inoperative/dormant account due to non-operation does not apply while crediting proceeds as mentioned above. In view of the above, it is requested that

- a) All banks to meticulously comply with the above instructions of RBI.
- b) The State Government is requested to provide account number and name of such workers to respective Bank for necessary changes in the system.

Role of Banks/BCs are as follow:

- 1. BCs have to be sensitize to open accounts based on Aadhaar verification.
- 2. Prospective MGNREGA beneficiary will submit copy of Aadhaar card, two photographs, and consent form for Aadhaar seeding for DBT benefit along with name of mother, mobile number and nominee details. BC has to enter mothers' name of the prospective beneficiary, mobile number and nominee details while opening the account.
- 3. Banks to arrange for delivery of debit cards immediately on Aadhaar authentication at the BC point. Subsequently banks while opening the account can activate the debit cards. This will help delivery of the ATM RuPay cards on real time to the account holders.
- **4.** Accounts to be opened at each camp location. Banks and business correspondent have to make adequate

- arrangements for opening accounts well in advance.
- **5.** All accounts to be opened under Jan Dhan scheme.
- 6. It is informed that the KIOSK of State Bank of India charges Rs 20/from beneficiary for opening of Savings/Jan Dhan account. However, **PMJDY** guidelines stipulate that there will be no charge/fee for opening an account PMJDY. **Further** RBI/2012-13/164 circular no. DBOD.No.Leg.BC.35/09.07.005/201 2-13 dated 10.08.2012 on 'Access to Banking Services- Basic Savings Bank Deposit Account (BSBDA)' stipulates that below mentioned common facilities will be provided to **BSBDA** account holders without any charge.
 - a) Issuance of ATM card
 - b) Four withdrawals in a month
 - c) No limit on the number of deposits.
 - d) No requirement of minimum balance etc.

Role of State Government (MPSEGC)

- A large number of MGNREGA workers migrate from their native places for seeking job opportunities. The concerned department of the state government needs to bring these workers at BC locations for opening of their accounts.
- In case of illiterate workers, an official needs to attest their thumb impression on the Aadhaar seeding consent form.

The issue is placed for discussion.

REVIEW OF PERFORMANCE UNDER ANNUAL CREDIT PLAN Q-1 FY 2018-19

Number in actuals and amount in crores

| Sr. | | Q-1 O | F FY 201 | 7-18 | Q-1 OF FINANCIAL YEAR 2018-19 | | | | | |
|-----|------------------------------|----------|----------|------------|-------------------------------|----------|-----------|-------------|------|--|
| No. | Sector | Target | Achie. | Achi. % | Tar | Target | | Achievement | | |
| | | Amt. | Amt. | Amt. | No. | Amt. | No. | Amt. | Amt. | |
| 1 | Agriculture | 94,868 | 22,451 | 24 | 40,05,666 | 1,09,264 | 16,97,068 | 20,644 | 19 | |
| 1a | Farm Credit | 88,374 | 20,855 | 24 | 37,75,495 | 1,02,578 | 16,88,468 | 19,433 | 19 | |
| 1b | Crop loan out of 1a | 67,229 | 17,872 | 27 | 30,37,033 | 80,319 | 15,19,689 | 17,162 | 21 | |
| 1c | Agriculture Infra. | 3,905 | 244 | 6 | 1,23,708 | 3,733 | 2,307 | 196 | 5 | |
| 1d | Ancillary Activities | 2,589 | 1,352 | 52 | 1,06,463 | 2,953 | 6,293 | 1,015 | 34 | |
| 2 | MSME | 18,441 | 6,351 | 34 | 4,27,566 | 20,945 | 1,75,670 | 7,462 | 36 | |
| 2a | Micro Enterprises | 11,493 | 3,119 | 27 | 2,44,680 | 9,436 | 1,65,768 | 4,319 | 46 | |
| 2b | Small Enterprises | 2,865 | 2,388 | 83 | 1,44,038 | 9,601 | 7,640 | 2,392 | 25 | |
| 2c | Medium Enterprises | 1,101 | 581 | 53 | 351 | 1,007 | 995 | 587 | 58 | |
| 2d | KVIC | 910 | 26 | 3 | 17,187 | 543 | 401 | 30 | 6 | |
| 2e | Other under MSME | 2,072 | 237 | 11 | 21,310 | 358 | 866 | 134 | 37 | |
| 3 | Export Credit | 529 | 15 | 3 | 3,074 | 672 | 29 | 122 | 18 | |
| 4 | Education | 1,138 | 132 | 12 | 35,535 | 1,194 | 5,279 | 131 | 11 | |
| 5 | Housing | 6,996 | 1,091 | 16 | 1,39,394 | 6,839 | 14,936 | 726 | 11 | |
| 6 | Social Infrastructure | 1,410 | 17 | 1 | 1,14,018 | 2,042 | 231 | 19 | 1 | |
| 7 | Renewable Energy | 356 | 0 | 0 | 2,7936 | 402 | 21 | 1 | 0 | |
| 8 | Others | 3,141 | 861 | 27 | 1,09,602 | 2,077 | 36,506 | 308 | 15 | |
| 9 | Total Priority Sector | 1,26,879 | 30,918 | 24 | 48,62,791 | 1,43,435 | 19,29,740 | 29,413 | 21 | |
| 10 | Total Non-Priority Sector | 5,076 | 27,949 | 551 | 1,33,198 | 4,184 | 1,70,756 | 16,017 | 383 | |
| 11 | Total Credit Plan (9+10) | 1,31,955 | 58,867 | 45 | 49,95,989 | 1,47,619 | 21,00,496 | 45,430 | 31 | |

Bank wise performance is shown in Table no. 9(i), 9(ii), 10, 11(i), 11(ii) & 12

HIGHLIGHTS

- The potential credit outlay FY 2018-19 for priority sector lending was estimated as Rs. 1,43,435 crore, with an increase of 13.05% over the projections of the previous financial year.
- As against the target of Rs 1,47,619 crore (priority & non-priority), under Annual Credit Plan for FY 2018-19, an amount of Rs 45,430 crore was disbursed during the first quarter of current fiscal, recording an achievement of 31% less than corresponding period of last year, which was 45%.
- The Banks disbursed Rs 29,413 crore to the priority sector as on June-18 against the target of Rs 1,43,435 crore with achievement index of 21%, which is below the achievement of 24% during corresponding period of previous financial year. However, in terms of absolute term, it was only 1,505 crore less from corresponding period of previous financial year.
- The Banks disbursed Rs 20,644 crore as on June 30, 2018 to the agriculture sector against the target of Rs 1,09,264 crore and achieved 19% of the target as against the achievement of 24% during same period of FY 2017-18. Achievement of Commercial Banks, Regional Rural Banks & Cooperative

banks were 17%, 16 and 24% respectively during the first quarter of current fiscal.

- Orop loans outlay of Rs. 1,02.578 crores for current fiscal, constitutes a major share of 54.41% in the credit plan. The credit flow to this sector was Rs 17,162 crore with achievement of 21% during current quarter.
- Achievement under agriculture infrastructure and ancillary activates was 5% and 34% respectively during the quarter under review.
- Under MSME sectors, banks disbursed Rs. 7,462 crores during the current quarter as against the target of Rs. 20,945 crores and achieved 36% of the target, which is higher than the achievement of 34% during same period of previous financial year.
- Credit offtake under education loans, housing sector of priority sector was Rs 131 crore and Rs 726 crore and achievement index was 11% and 11% respectively against the target of current fiscal.
- Social infrastructure and renewable energy sector are yet to be picked up and achievement index was 1% and 0.25% respectively.

AGENCY WISE ACP PERFORMANCE FY 2018-19 UP TO JUNE 30, 2018

Amount in crore

| | i initialit in crore | | | | | | | | |
|-----------|----------------------|---------|------------|--------|---------|------------|-----------------|---------|------------|
| Bank Type | Agriculture | | | MSME | | | Priority Sector | | |
| Ванк Турс | Target | Achiev. | Achi. % | Target | Achiev. | Achi. % | Target | Achiev. | Achi. % |
| CBs | 69568 | 12008 | 17 | 19253 | 7035 | 37 | 100708 | 20312 | 20 |
| RRBs | 13284 | 2177 | 16 | 1011 | 181 | 18 | 15211 | 2392 | 16 |
| Co-Ope. | 26401 | 6333 | 24 | 668 | 6 | 1 | 27479 | 6340 | 23 |
| SFBs | 11 | 126 | 1127 | 13 | 240 | 1906 | 38 | 369 | 965 |
| Total | 109264 | 20644 | 19 | 20945 | 7462 | 36 | 143435 | 29413 | 21 |

- Data shows that CBs (Commercial Banks) disbursed Rs. 12,008 crore, 7,035 crore and Rs. 20,312 crore under agriculture, MSMEs and priority sector and achieved 17%, 37% and 20% of the targets respectively. RRBs could achieve 16%, 18% & 16% and cooperative banks could achieve 24%, 1% and 23% in these sectors respectively.
- As per the directives of Reserve Bank of India, Small Finance Banks (SFBs) are now the members of State Level Bankers' Committee and part of credit

planning exercise. Out of 7 SFBs functional in the state, target has been allotted to only AU Bank. It is proposed to allot the targets to remaining Small Finance Banks under Annual Credit Plan and Government Sponsored Schemes.

This issue is presented for discussion.

PRADHAN MANTRI JAN DHAN YOJANA BEYOND 28.08.2018

Department of Financial Services, Ministry of Finance, Government of India vide letter F.No.6/7/2018-FI) C-300383044) dated 07.09.2018 has informed that the Government has decided to continue the National Mission of Financial Inclusion namely "Pradhan Mantri Jan Dhan Yojana (PMJDY) beyond 20.08.2018, with the change in focus of opening of accounts from 'every household' to 'every adult', with following modifications:

- i. Existing overdraft limit to PMJDY account holders of Rs 5,000 has been raised to Rs 10,000.
- ii. Age limit of 18-60 years has been raised to 18-65 years.
- iii. There will not be any conditions attached for OD up to Rs 2,000.
- iv. Accidental insurance cover for new RuPay card holders has been raised from Rs 1 lakh to Rs 2 lakh to new PMJDY accounts opened after 28.08.2018

As a part of financial inclusion plan, a digital pipeline in the frame of JAM (Jan Dhan, Aadhaar and Mobile) has been created which is facilitating disbursal of credit. Providing social security, channelization of DBT under various government schemes to the beneficiaries. This pipeline is also being used for promoting digital transactions, AePS and mobile banking. JAM will continue to provide the necessary backbone for coverage of these activities and thereby accelerating the pace for a digitalized, financially included and insured society.

Banks are requested to publicise the changes through brochures, pamphlets, displays at prominent places in all bank branches.

As per data submitted by banks, only 2.74 lakh of PMJDY account holders had availed Over Draft facility as against 2.78 crore Jan Dhan accounts in the state till June 30, 2018. This was mostly because the facility was available after six months of the satisfactory conduct of the account. Now, with relaxed guidelines, it is expected more disbursement under OD. The

following banks have shown NIL OD under Jan Dhan accounts as on 30.06.2018.

Bank of Maharashtra, Indian Bank, Axis Bank, Bandhan Bank, Kotak Mahindra Bank, IDFC, Indusind Bank Limited, Yes Bank, Federal Bank Ltd., DCCB, Catholic Syrian Bank, City Union Bank, Development Credit Bank, Dhan Lakshmi Bank, Karnataka Bank Limited, Karur Vysya Bank Ltd Lakshmi Vilas Bank and Ratnakar Bank Ltd.

Department of Financial Services, GOI conducted VC on 12.09.2018 with EDs of the banks and SLBC Convenor. The following instructions have been issued.

- 1. Focus of PMJDY scheme is now on every adult having a bank account instead of every household.
- Banks to launch a week campaign for opening of new Jan Dhan account, enrolments under micro insurance schemes, issuance and activation of RuPay cards.
- 3. All PMJDY accounts to be issued RuPay cards. Distribution and activation of the cards is essential and it must be ensured that all cards issued are distributed and activated. Gap between number of Jan Dhan accounts and issuance of RuPay card to be addressed soon.
- 4. Along with opening PMJDY accounts for all adults, the micro insurance schemes i.e PMJJBY and PMSBY have also to be prompted and this social security cover to be made available to all account holders.
- 5. The overdraft scheme for PMJDY account holders must be popularize.
- 6. DFS has launched "Jan Dhan Darshak" mobile app for information on bank branches, ATMs and BCs.

This agenda is put up for discussion.

FINANCIAL INCLUSION

The main objective of Financial Inclusion is to promote access to basic banking services. Gram Swaraj Abhiyan (GSA) & Extended Gram Swaraj Abhiyan (eGSA) are the part of this initiative.

EXTENDED GRAM SWARAJ ABHIYAN

In continuation of "Gram Swaraj Abhiyan", started from 14th April this year on the occasion of Ambedkar Jayanti, Govt. of India has extended it in 115 Aspirational Districts across the country identified by the NITI Aayog. eGSA campaign was started from 1st June 2018 till 15th August 2018 to promote social harmony, spread awareness about pro-poor initiatives of the government, reach out to poor households to enrol them as also to obtain their feedback on various welfare programmes.

During this abhiyan, the thrust was on saturation of eligible households/persons of the following programmes in the selected villages:

- 1. Pradhan Mantri Jan Dhan Yojana
- 2. Pradhan Mantri Jeevan Jyoti Bima Yojana
- 3. Pradhan Mantri Suraksha Bima Yojana
- 4. Pradhan Mantri Ujjwala Yojana
- 5. Saubhagya
- 6. Ujala scheme
- 7. Mission Indradhanush

In Madhya Pradesh, 3,048 villages were selected in 8 districts Barwani, Khandwa, Rajgarh, Guna, Chhatarpur, Vidisha, Damoh and Singrauli. Out of above seven programmes three programmes i.e. PMJDY, PMSBY and PMJJBY have been implemented through bank branches and business correspondents. Banks have achieved all targets under eGSA. All allotted villages are saturated in all three schemes. Progress is as mentioned below:

Status as on 13.08.2018, Target & Achievement- Number in actuals

| | | PMJDY | | | PMJJBY | | | PMSBY | | | |
|-----|------------|-----------------|----------|----------|--------|--------|--------|--------|----------|----------|--------|
| Sr. | District | No. of villages | Target | Achi. | Achi.% | Target | Achi. | Achi.% | Target | Achi. | Achi.% |
| 1 | Barwani | 437 | 29,218 | 33,879 | 116 | 8,194 | 10,449 | 128 | 21,266 | 26,249 | 123 |
| 2 | Chhatarpur | 517 | 43,451 | 48,631 | 112 | 13,268 | 13,937 | 105 | 43,451 | 45,541 | 105 |
| 3 | Damoh | 321 | 22,470 | 29,424 | 131 | 1,525 | 2,250 | 148 | 14,982 | 19,313 | 129 |
| 4 | Guna | 259 | 12,100 | 13,500 | 112 | 11,529 | 11,996 | 104 | 19,142 | 20,235 | 106 |
| 5 | Khandwa | 435 | 18,812 | 29,313 | 156 | 2,249 | 6,328 | 281 | 12,461 | 28,456 | 228 |
| 6 | Rajgarh | 399 | 4,110 | 7,899 | 192 | 6,560 | 7,889 | 120 | 13,908 | 17,360 | 125 |
| 7 | Singrauli | 372 | 49,890 | 50,550 | 101 | 31,792 | 32,222 | 101 | 53,887 | 54,217 | 101 |
| 8 | Vidisha | 308 | 54,513 | 58,178 | 107 | 10,763 | 11,591 | 108 | 26,923 | 28,967 | 108 |
| | TOTAL | 3,048 | 2,34,564 | 2,71,374 | 116 | 85,880 | 96,662 | 113 | 2,06,020 | 2,40,338 | 117 |

OPERATIVE CASA-CUMULATIVE STATUS AS ON 30.06.2018 IN M.P.

Number in lakh

| Tumou m takii | |
|--------------------------------------------------------------|----------------------------------|
| Age group | Population as per Census 2011 |
| All ages | 726.27 |
| Adolescent (10-19 years) | 160.11 |
| Young (15-24 years) | 141.74 |
| Adult (18 years and above) | 437.84 |
| (A) Adult (18-40 years) | 272.35 |
| (B) Adult (Above 40 years) | 165.49 |
| Account/Enrollment status | |
| Total number of Operative CASA (Current Account Savings A/c) | 608.39 |
| No. of Aadhaar seeded CASA | 519.67 |
| % of Aadhaar seeded CASA | 85.42 |
| No. of Aadhaar Authentication CASA | 303.20 |
| % of Aadhaar Authentication CASA | 49.84 |
| No. of Pradhan Mantri Jeevan Jyoti Bima Yojana | 18.50 |
| No. of Pradhan Mantri Suraksha Bima Yojana | 75.03 |
| No. of Atal Pension Yojana | 5.65 |

As per census 2011, total population of the state is 7.26 crore. Of which, persons of age group 0-9 years are 0.83 crore. Persons above 10 years are 6.44 crore. Above data suggest that there are 6.08 crore operative CASA accounts (including PMJDY accounts) in the state as against eligible persons of 6.44 crore.

PRADHAN MANTRA JAN-DHAN YOJANA- STATUS IN M.P.

Number in lakh

| PMJDY Accounts | 30.06.2017 | 30.06.18 | Y-o-Y variation |
|----------------------------------------------|------------|----------|-----------------|
| No. of PMJDY Accounts | 258.03 | 278.42 | 20.39 |
| Balance held in the accounts (Rs lakh) | 3,07,189 | 3,97,475 | 90,286 |
| Average Bal. in the accounts (Rupees actual) | 1190 | 1428 | 238 |
| No. of Zero Balance a/cs | 68.13 | 53.06 | -15.07 |
| % of Zero Balance accounts | 26.40 | 19.06 | -7.35 |
| No. of Aadhaar seeding | 184.42 | 221.04 | 36.62 |
| Aadhaar seeding % | 71.47 | 79.39 | 7.92 |
| RuPay card issued | 186.40 | 197.50 | 11.10 |
| RuPay card activation % | 42.12 | 53.14 | 11.02 |

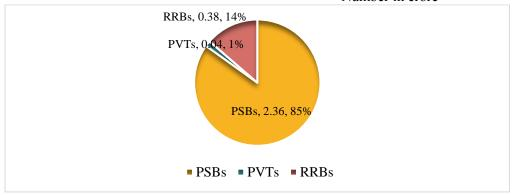
As of June 2018, the total balance in Jan Dhan accounts stood at Rs 3,974 crore, with 2.78 crore total beneficiaries as against Rs 3,072 crore balance with 2.58 crore beneficiaries a year ago. The cumulative balances during a year witnessed a steep rise of Rs 902 crore. This is perhaps the largest inflow into these accounts since the launch of the scheme in 2014. Push being given to Aadhaar linkage could be a reason for the increase in the balance.

With the increased focus on Aadhaar, DBT and promoting access to basic banking services by the Government, new accounts are still being opened. The increased use of RuPay cards, which offer many advantages, is also incentivising the rural population to keep balances in their accounts.

19.06% accounts are still inoperative and there was no balance in these accounts as of June 30, 2018 as against 26.40% a year ago.

NUMBER OF ACCOUNTS (PMJDY) AGENCY WISE AS ON 30.06.2018

Number in crore



The chart for number of accounts opened under PMJDY Scheme shows that most of the accounts (85%) opened by Public Sector Banks followed by Regional Rural Banks (14%) and Private Sector banks (Only 1%).

BUSINESS CORRESPONDENTS STATUS IN MADHYA PRADESH AS ON 30.06.2018

| Total no. of SSA | 11,864 |
|--------------------------------------------------------|----------|
| No. of SSAs covered through Bank branches | 1,521 |
| Total BCs deployed* | 12,037 |
| No. of Active BCs | 11,034 |
| No. of Inactive BCs | 1,003 |
| Inactive BCs % | 8.33 |
| No. of txn. during FY 2018-19 upto June-18 (crore) | 3.07 |
| Average no. of txn per day by a BC | 27 |
| Amt. of txn. during FY 2018-19 upto June-18 (crore) | 6,697.56 |
| Average amt. of txn per day by a BC (Rs.) | 61,823 |
| No. of account with BCs (crore) | 2.11 |
| Average no. of a/c per BC | 1756 |
| Commission paid during FY 2018-19 upto June-18 (crore) | 39.84 |
| Average commission paid in a month to a BC (Rs.) | 11,031 |

Bank wise status is shown in table no-32

CAPACITY & PRODUCT ENHANCEMENT AT BC POINT

Department of Financial Services, GOI hold a VC on 4th August 2018. The following issues with respect to business correspondents were flagged.

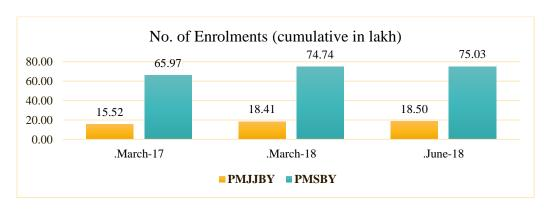
- Integration of Credit Products on BC Agent Software;
- Customised products suitable to local needs to be encouraged to promote saving and usage of bank accounts;

- Aadhaar Pay, UPI / USSD, BHIM to be operationalised at BC points
- Housing Loan, Mudra Loan, SHG/JLG, Other Micro/Small Loan to be delivered through BC channel;
- PMMJBY and PMSBY enrolment through e-KYC / paperless
- Promotion of Bill Pay, LIC/GIC payments.
- Deployment/activation of BCs with regular monitoring

DFS has given a timeline upto 31st October 2018 for implementation of the above.

^{*}Some BCs are working in other than SSAs.

PMJJBY AND PMSBY- STATUS IN MADHYA PRADESH AS ON 30.06.2018



PRO-RATA PREMIUM IN PMJJBY SCHEME

In order to encourage eligible and potential account holders to join PMJJBY scheme at a later stage **payment of pro-rata premium for enrolment** under PMJJBY has been allowed, with the minimum premium of Rs 86/- for one quarter required to be paid even if a person enrols under the scheme one or two months before the end of the policy year (i.e. if he/she enrols in March, April or May). If the enrolment takes place during the months of-

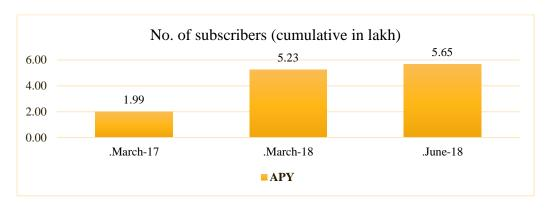
- a) June, July & August-Annual Premium of Rs. 330/- is payable.
- b) September, October & November-3 quarters of premium @ Rs 86/- i.e. Rs 258/- is payable.

- c) December, January & February- 2 quarters of premium @ Rs 86/- i.e. Rs 172/- is payable.
- d) March, April & May- 1 quarter of premium i.e. Rs 86/- is payable.

Lien period of 45 days shall be applicable from date of enrolment. Full year's premium @ Rs 330/- would be payable at the time of renewal under the scheme and pro-rate payment would not be allowed.

In the State, 1,721 and 7,275 number of claims under PMSBY and PMJJBY have been settled respectively since inception of the scheme.

ATAL PENSION YOJANA- STATUS IN MADHYA PRADESH AS ON 30.06,2018



During current financial year, 52,805 number of subscribers have been enrolled under Atal Pension Yojana as of June 30, 2018.

This agenda is put up for discussion.

NON-PERFORMING ASSETS IN BANKS

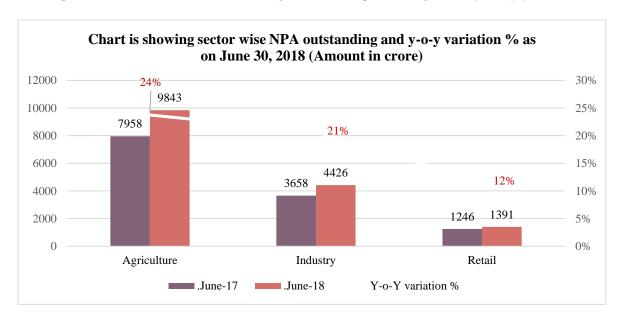
STATUS AS ON 30.06.2018

The stress in the banking sector continues as non-performing advances (NPA) ratio rises further. NPA ratio of the banks in Madhya Pradesh rose from 7.89% of total credit in June 2017 to 13.36% by June 2018. In absolute term, NPA increased from 18,773 crore in previous year to 36,503 crore during June 2018, showing 94% increase y-o-y.

Amount in crore

| | Deposits | | | Credit | | | | Non-Performing Assets | | | | |
|--------|----------|--------|--------------------|----------------------|--------|--------|--------------------|-------------------------|--------|--------|--------------------|-------------------------|
| Agency | Jun-17 | Jun-18 | Y-o-Y variation | Y-o-Y variation % | Jun-17 | Jun-18 | Y-o-Y variation | Y-o-Y variation % | Jun-17 | Jun-18 | Y-o-Y variation | Y-o-Y variation % |
| PSBs | 269586 | 286186 | 16599 | 6.16 | 162616 | 176375 | 13759 | 8.46 | 12978 | 26405 | 13427 | 103.45 |
| PVBs | 30641 | 37185 | 6544 | 21.36 | 40611 | 51587 | 10976 | 27.03 | 1089 | 4023 | 2934 | 269.40 |
| RRBs | 19017 | 20249 | 1233 | 6.48 | 11155 | 11682 | 528 | 4.73 | 1487 | 1939 | 452 | 30.40 |
| Co-op. | 21244 | 23969 | 2725 | 12.83 | 23411 | 30779 | 7369 | 31.48 | 3219 | 3929 | 710 | 22.06 |
| SFBs | 0 | 1271 | 1271 | 0.00 | 0 | 2889 | 2889 | 0.00 | 0 | 207 | 207 | 0.00 |
| M.P. | 340488 | 368859 | 28371 | 8.33 | 237792 | 273313 | 35520 | 14.94 | 18773 | 36503 | 17730 | 94.44 |

Non-performing assets (NPAs) are a key concern for the banks. They are the indicator of the health of the banking industry. Bank's credit growth has grown up on a year on-year (y-o-y) basis by 14.94% as compared to growth in deposit, which was 8.33% during June quarter of current fiscal. However, the crucial problem of the banks is the increasing level of non-performing assets, year by year.

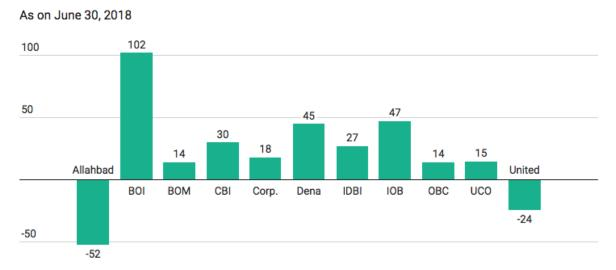


The NPA ratio in the agriculture sectors rose from 7,958 crore in June 2017 to 9,843 crore during June quarter of current fiscal, showing 24% y-o-y increase. Whereas NPA under industry and retail sectors increased by 21% and 12% respectively y-o-y as on June 2018. NPA under agriculture, industry and retail sectors was 10.59%, 9.29% and 4.10% of the portfolio respectively as on June 2018.

NPA STATUS IN PCA PSBs VIS-À-VIS NON-PCA PSBs

YEAR ON YEAR NPA % VARIATION IN PCA BANKS

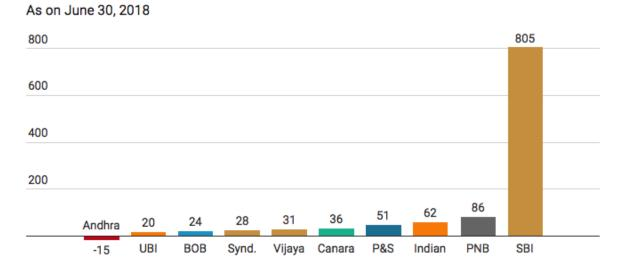
Chart is showing y-o-y variation in NPA % to total credit



Currently, 11 Banks under Prompt Corrective Action (PCA) are Dena Bank, Allahabad Bank, United Bank of India, Corporation Bank, IDBI Bank, UCO Bank, Bank of India, Central Bank of India, Indian Overseas Bank, Oriental Bank of Commerce and Bank of Maharashtra. Above data shows that there is y-o-y increase in NPA in the banks facing prompt corrective action except Allahabad Bank and United Bank of India.

YEAR ON YEAR NPA % VARIATION IN NON-PCA BANKS

Chart is showing y-o-y variation in NPA % to total credit



Above data suggest that NPA is also rising y-o-y in the banks which are not under prompt corrective action of RBI except Andhra Bank as on June 30, 2018. NPA in State Bank of India rose drastically by 805% y-o-y during June 2018.

GROWTH IN THE ASSETS - PCA PSBs VIS-À-VIS NON-PCA PSBs

Amount in crore

| Sr. | Banks under PCA | June-17 | June-18 | Variation | Variation % |
|-----|------------------------|---------|---------|-----------|-------------|
| 1 | Allahabad Bank | 7,384 | 6,327 | -1057 | -14 |
| 2 | Bank of India | 18,839 | 17,916 | -923 | -5 |
| 3 | Bank of Maharashtra | 3,106 | 3,208 | 102 | 3 |
| 4 | Central Bank of India | 13,639 | 13,961 | 322 | 2 |
| 5 | Corporation Bank | 3,251 | 1,492 | -1759 | -54 |
| 6 | Dena Bank | 1,637 | 1,983 | 347 | 21 |
| 7 | IDBI Bank | 4,063 | 4,175 | 112 | 3 |
| 8 | Indian Overseas Bank | 1,039 | 1,043 | 5 | 0 |
| 9 | Oriental Bank of Comm. | 2,506 | 2,329 | -177 | -7 |
| 10 | UCO Bank | 4,921 | 4,699 | -222 | -5 |
| 11 | United Bank of India | 649 | 329 | -321 | -49 |

Above data indicate that assets of the banks under prompt corrective action has decline year on year basis as on June 2018 except Bank of Maharshtra, Central Bank of India, Dena Bank and IDBI Bank. In contrary, there is a growth in the assets of the banks which are not under PCA. However, Indian Bank has shown decline in the bank's assets during the current quarter under review.

Amount in crore

| Sr. | Banks not under PCA | June-17 | June-18 | Variation | Variation % |
|-----|-----------------------|---------|---------|-----------|-------------|
| 1 | Andhra Bank | 750 | 986 | 236 | 32 |
| 2 | Bank of Baroda | 8,312 | 9,845 | 1,532 | 18 |
| 3 | Canara Bank | 5,407 | 5,984 | 577 | 11 |
| 4 | Indian Bank | 910 | 682 | -228 | -25 |
| 5 | Punjab and Sindh Bank | 652 | 753 | 101 | 15 |
| 6 | Punjab National Bank | 14,933 | 15,525 | 592 | 4 |
| 7 | State Bank of India | 54,944 | 65,791 | 10,847 | 20 |
| 8 | Syndicate Bank | 1,602 | 3,161 | 1,559 | 97 |
| 9 | Union Bank of India | 13,132 | 14,523 | 1,391 | 11 |
| 10 | Vijaya Bank | 940 | 1,662 | 723 | 77 |

The increase in NPAs shows the necessity of provisions, which bring down the overall profitability of banks. Therefore to improve the efficiency and profitability of banks, NPAs need to be reduced and controlled. We need to devise an improved mechanism to keep a check in NPA.

NON-PERFORMING ASSETS UNDER GOVERNMENT SPONSORED SCHEMES

STATUS AS ON JUNE 30, 2018

Amount in crores

| Name of the scheme | June | ÷17 | June | -18 Y-o-Y variation | | NPA % loan porti Jun | folio as on | |
|--------------------|--------|------|----------|---------------------|--------|----------------------------|-------------|--------|
| | No. | Amt. | No. | Amt. | No. | Amt. | No. | Amt. |
| MMYUY/MMSY | 16,851 | 155 | 25,581 | 302 | 8,730 | 147 | 18% | 7.92% |
| PMEGP | 3,416 | 70 | 4,374 | 105 | 958 | 35 | 18% | 11.52% |
| CMRHM | 80,839 | 532 | 1,18,345 | 798 | 37,506 | 266 | 21% | 16.95% |
| SHGs | 19,493 | 83 | 20,132 | 94 | 639 | 11 | 24% | 15.89% |
| MUDRA LOANS | 0 | 0 | 57,037 | 461 | 57,037 | 461 | 11% | 7.37% |

^{*}Excluding MFIs/NBFC

OBSERVATIONS

- Increasing delinquencies in government sponsored schemes appear to be on a high side and a matter of concern for the Banks.
- In terms of number of accounts, delinquency ratio is more than 10% of the portfolio, whereas overdue position is also alarming.
- The State government may give a serious thought on this score so that delinquency ratio can be curbed under government sponsored schemes.

BRISC (BANK RECOVERY INCENTIVE SCHEME) -STATUS

Period from 01.04.2010 to 30.06.2018 Amount in crores

| Sr. | Particulars | Number in lac | Amount |
|-----|---------------------------------------------------------|------------------|--------|
| 1 | Submitted by Banks | 7.72 | 11,093 |
| 2 | Forwarded by Their Nodal Dist. Branch(s) | 6.74 | 9,438 |
| 3 | Allotted by District Administration to Revenue Officers | 6.19 | 8,619 |
| 4 | Demand Notice issued by Revenue Officers | 4.79 | 6,977 |
| 5 | Recovery received against Demand Notices | 0.33 | 309 |
| 6 | Disposed of RRC(s) By District Administration | 0.04 | 25 |
| 7 | RRC(s) Pending for Disposal | 4.75 | 6,668 |

Source: BRISC Portal, DIF, Govt. of M.P.

The matter is put up for discussion.

MICRO, SMALL AND MEDIUM ENTERPRISES

MSME STATUS AS ON 30.06.2018

Numbers in actual & Amount in crores

| Sr. | Particulars | June-20 |)17 | June-2018 | | % Y-o-Y variation | |
|-----|------------------------------------------------------|-------------|----------|-------------|----------|----------------------|--------|
| | | No. | Amt. | No. | Amt. | No. | Amt. |
| 1 | MSE Advances (Micro & Small Enterprises) | 9,89,873 | 35,375 | 12,71,710 | 41,877 | 28.47 | 18.38 |
| 2 | % age of lending to Micro enterprises to MSE | 89.72 | 49.16 | 92.56 | 56.44 | 2.84 | 7.28 |
| 3 | Micro Enterprises | 8,88,078 | 17,389 | 11,77,047 | 23,634 | 32.54 | 35.91 |
| 4 | % of advances to Micro Enterprises to total advances | 7.08 | 7.31 | 9.07 | 8.65 | 1.99 | 1.33 |
| 5 | Small Enterprises | 1,01,795 | 17,986 | 94,663 | 18,243 | -7.01 | 1.43 |
| 6 | Medium Enterprises | 4,885 | 4,372 | 25,125 | 4,556 | 414.33 | 4.21 |
| 7 | Khadi& Village Industries | 5,797 | 122 | 6,795 | 175 | 17.22 | 43.44 |
| 8 | Others under MSMEs | 15,213 | 386 | 2,01,476 | 1,054 | 1224.37 | 173.06 |
| 9 | Total advances to MSME Enterprises | 10,15,768 | 40,255 | 15,05,106 | 47,662 | 48.17 | 18.40 |
| 10 | Total Advances | 1,25,46,586 | 2,37,792 | 1,29,82,658 | 2,73,313 | 3.48 | 14.94 |
| 11 | NPA under MSMEs | 2,14,375 | 3,658 | 2,35,249 | 4,426 | 9.74 | 21.00 |
| 12 | % NPA of the portfolio | 21.10 | 9.09 | 15.63 | 9.29 | -5.47 | 0.20 |

Bank wise data is given in Table no- 6 & 14

OBSERVATIONS

- MSME advances increased by 18.40% year on year basis during June 30, 2018.
- Advances to Micro Enterprises was 8.65
 % of total credit as on June 30, 2018, which is above the prescribed Norm of 7.5%.
- In terms of the recommendations of the Prime Minister's Task Force on MSMEs, there was 18.38% year-on-year growth in credit to micro and small enterprises as on June 30, 2018 as against the Norm of 20%.
- There was a 32.54% annual growth in the number of micro enterprise accounts during current quarter under review as against Norm of 10%.
- Lending to micro enterprises was 56.44% of total lending to MSE sector during the first quarter of current fiscal, which is lower than the Norm of 60%.

 NPA under MSME sectors increased by Rs 768 crore y-o-y and stood at Rs 4,426 crore during June-18 quarter.

REMOVAL OF CREDIT CAPS ON MSME (SERVICES) UNDER PRIORITY SECTOR

In view of the increasing importance of the service sectors and to encourage Banks to lend more to these sectors, the Reserve Bank of India has removed the per borrower loan limits to MSME (Services) for classification under priority sector lending. So far, loans to Micro, Small and Medium Enterprises (Services) upto Rs 5 crore and Rs 10 crore, respectively were classified as priority sector lending. Accordingly, all bank loans to MSMEs will now "qualify under priority sector without any credit cap."

The agenda is put up for discussion.

EDUCATION LOANS

STATUS IN MADHYA PRADESH AS ON JUNE 30, 2018

Data as on June 2018 show that total education loan outstanding stood at Rs 2,455 crore, against Rs 2,261 crore in previous year of same period, showing a growth of 8.58% y-o-y. Education loans under the priority sector

lending accounts for 78 per cent of education loan lending portfolio as on June 2018. In contrast, on account of higher ticket size of loans, it was around 22 percent of the portfolio.

Amount in crore

| Sector | June | June-2017 | | June-2018 | | Y-o-Y variation | | % variation | |
|---------------------|--------|-----------|--------|-----------|--------|-----------------|-------|-------------|--|
| Sector | No. | Amt. | No. | Amt. | No. | Amt. | No. | Amt. | |
| Priority sector | 78,448 | 1,880 | 77,122 | 1,910 | -1,326 | 30 | -1.69 | 1.59 | |
| Non-priority sector | 4,313 | 382 | 4,691 | 545 | 378 | 164 | 8.76 | 42.93 | |
| Total | 82,761 | 2,261 | 81,813 | 2,455 | -948 | 194 | -1.15 | 8.56 | |
| NPA | 7,873 | 188 | 8,316 | 169 | 443 | -20 | 5.63 | -10.41 | |
| NPA % | 9.51 | 8.33 | 10.16 | 6.88 | 0.65 | -1 | 0.65 | -1.46 | |

Average ticket size of education loans up to Rs. 10 lakh was Rs. 2.48 and it was Rs. 11.63 lakh for the loans above Rs 10 lakh as on June 30, 2018. Banks face 6.88% default on this portfolio – that is Rs. 169 crore as on June 30,

2018 as against Rs. 188 crore during previous year. Reduction is due to recovery of loans and settlement of accounts under One Time Settlement scheme.

AGENCY WISE GROWTH UNDER EDUCATION LOANS

Chart showing agency wise outstanding

Amount in crore

| | PSBs | PVTs | RRBs | Coop. |
|------|-------|------|------|-------|
| 2017 | 2,118 | 57 | 83 | 3 |
| 2018 | 2,280 | 86 | 86 | 3 |

Out of total exposure of all the banks to education loans, contribution of Private sector banks is negligible and held the share of only 3.54%. Public Sector Banks have a share of 92.86%.

HIGHER EDUCATION LOANS TARGET VIS-À-VIS ACHIEVEMENT Q-1 OF FY 2018-19

Directorate of Institutional Finance, Govt. of Madhya Pradesh allocated a target of 10,000 cases of Rs. 200 crore for providing higher education loans by bank during current fiscal. As on June 30, 2018, banks sanctioned 6,727 number of cases of Rs. 336 crore. Out of which, Rs. 149 crore was disbursed in 5,345 accounts with achievement index of 67.27% (Number).

Bank wise progress is given in Table no-18

HIGHER EDUCATION LOAN SETTLEMENT SCHEME & CGFSEL

The State government had brought "Higher Education Loan Settlement Scheme" (circular no. 2286/2522/2015/E4 Ministry of Finance, Government of M.P.) on 14.09.2015, to provide relief to the family of the student in case of demise/permanent disability of the students, who had taken the education loan. Under this scheme. in case demise/permanent disability of the student, loan amount would be adjusted through insurance claim (if any) and remaining amount will be adjusted by the contribution of the state government and the bank in the ratio 50:50.

Later, the Government of India has set up a higher education credit guarantee fund that will guard against default of education loans. The Credit Guarantee Fund Scheme for Education Loans (CGFSEL) was launched by the Government of India in 16.09.2015. All Educational Loans upto Rs.7.50 lacs sanction conforming to the guidelines of "IBA Model Education Loan Scheme for pursuing studies in India and Abroad" are eligible for coverage under CGFSEL by National Credit Guarantee Trustee Company (NCGTC)

The fund will guarantee 75% of the amount in default. To avail the coverage, the Member Lending Institution (MLIs) shall sign a MoU with National Credit Guarantee Trustee Company (NCGTC) and shall pay an annual guarantee fee (AGF) of 0.5% of the outstanding amount. All subsequent AGFs will be calculated on the basis of the outstanding loan amount at the beginning of the financial year

and to be paid within 30 days. As, CGFSEL is now operational and the MLIs have signed MoU on various dates or will sign MoU with NCGTC in future on various dates, the State Government proposes the following.

- 1. The benefits under the scheme of Higher Education Loan Settlement Scheme of state government will not be available to education loan accounts already covered under CGFSEL by NCGTC and education loan education loan accounts that will be covered by MLIs under CGFSEL by NCGTC.
- 2. Students availing education loan should be persuaded to insure under Pradhan Mantri Jeevan Jyoti Bima Yojana and Pradhan Mantri Suraksha Bima Yojana as annual premium of these scheme are lower and this will not create any additional financial burden on the students/guardians.

This agenda is placed for information

MEMBER LENDING INSTITUTIONS (MLIs) REGISTERED UNDER CGFEL

| Sr. No. | Name of the MLIs registered | MLI Type | Registration Date |
|------------|-------------------------------|----------------|-------------------|
| 1. | Allahabad Bank | Public Sector | 31-Dec-15 |
| 2. | Andhra Bank | Public Sector | 25-Apr-16 |
| 3. | Bank of Baroda | Public Sector | 1-Mar-16 |
| 4. | Bank of India | Public Sector | 16-Feb-16 |
| 5. | Bank of Maharashtra | Public Sector | 18-Apr-16 |
| 6. | Canara Bank | Public Sector | 29-Jan-16 |
| 7. | Central Bank of India | Public Sector | 30-Aug-16 |
| 8. | City Union Bank | Private Sector | 31-Dec-15 |
| 9. | Corporation Bank | Public Sector | 17-Mar-16 |
| 10. | Dena Bank | Public Sector | 18-Mar-16 |
| 11. | Dhanlaxmi Bank | Private Sector | 22-Jun-16 |
| 12. | IDBI Bank Ltd. | Public Sector | 5-Feb-16 |
| 13. | Indian Bank | Public Sector | 31-Dec-15 |
| 14. | Indian Overseas Bank | Public Sector | 5-Mar-17 |
| 15. | Jammu & Kashmir | Private Sector | 9-Mar-16 |
| 16. | Karnataka Bank Ltd. | Private Sector | 6-Feb-16 |
| 17. | Karur Vysya Bank | Private Sector | 27-Oct-17 |
| 18. | Laxmi Vilas Bank | Private Sector | 19-Oct-16 |
| 19. | Oriental Bank of Commerce | Public Sector | 31-Dec-15 |
| 20. | Punjab & Sind Bank | Public Sector | 18-Jan-16 |
| 21. | Punjab National Bank | Public Sector | 14-Mar-16 |
| 22. | South Indian Bank | Private Sector | 22-Sep-16 |
| 23. | State Bank of India | Public Sector | 31-Dec-15 |
| 24. | Syndicate Bank | Public Sector | 10-Feb-16 |
| 25. | Tamilnad Mercantile Bank Ltd. | Private Sector | 31-Dec-15 |
| 26. | UCO Bank | Public Sector | 12-Apr-16 |
| 27. | Union Bank of India | Public Sector | 6-Mar-16 |
| 28. | United Bank of India | Public Sector | 29-Jan-16 |
| 29. | Vijaya Bank | Public Sector | 31-Dec-15 |

Note-: Two SBI Associates and BMB, which are registered under CGFEL, has been merged with State bank of India.

GOVERNMENT SPONSORED SCHEMES



As on 04.08.2018

Number of beneficiaries

| Mukhya Mantri Yuva Udyami Yojana (MMYUY) | | | | | | | | |
|--------------------------------------------|------------------|-------------------------|---------------|--|--|--|--|--|
| Year | Target | Achievement | Achievement % | | | | | |
| 2014-15 | 1,000 | 995 | 100 | | | | | |
| 2015-16 | 1,500 | 1,510 | 101 | | | | | |
| 2016-17 | 2,000 | 2,030 | 102 | | | | | |
| 2017-18 | 1,750 | 1,650 | 94 | | | | | |
| 2018-19 up to 04.08.18 | 1,376 | 375 | 27 | | | | | |
| | Mukhya Mantri S | Swarojgar Yojana (MMSY) | | | | | | |
| Year | Target | Achievement | Achievement % | | | | | |
| 2014-15 | 31,600 | 32,611 | 103 | | | | | |
| 2015-16 | 54,000 | 54,318 | 101 | | | | | |
| 2016-17 | 68,000 | 68,386 | 101 | | | | | |
| 2017-18 | 74,400 | 73,467 | 99 | | | | | |
| 2018-19 up to 04.08.18 | 62,100 | 37,657 | 61 | | | | | |
| Mukhya Mantri Arthik Kalyan Yojana (MMAKY) | | | | | | | | |
| Year | Target | Achievement | Achievement % | | | | | |
| 2014-15 | 20,700 | 17,953 | 87 | | | | | |
| 2015-16 | 16,000 | 17,848 | 112 | | | | | |
| 2016-17 | 30,000 | 31,079 | 104 | | | | | |
| 2017-18 | 36,100 | 35,477 | 98 | | | | | |
| 2018-19 up to 04.08.18 | 35,700 | 21,140 | 59 | | | | | |
| | Total (all 3 Sel | f Employment Schemes) | | | | | | |
| Year | Target | Achievement | Achievement % | | | | | |
| 2014-15 | 53,300 | 51,559 | 97 | | | | | |
| 2015-16 | 71,500 | 73,676 | 103 | | | | | |
| 2016-17 | 1,00,000 | 1,01,495 | 102 | | | | | |
| 2017-18 | 1,12,250 | 1,10,594 | 99 | | | | | |
| 2018-19 up to 04.08.18 | 99,176 | 59,172 | 60 | | | | | |
| | | | | | | | | |
| | | i Krishak Udyami Yojana | | | | | | |
| 2018-19 up to 04.08.18 | 31,300 | 292 | 1 | | | | | |

Banks are requested to sanction all the cases of CM Self Employment Generation Schemes by 30th October 2018.

PRADHAN MANTRI EMPLOYMENT GENERATION PROGRAMME (PMEGP) Q-1 , FY 2018-19

Amount in crore

| | Ta | ırget | Sanc | tioned | Disb | ursed | Achievement | Achievement |
|--------|-------|-----------------|------|-----------------|------|-----------------|---------------------|--------------------------|
| Agency | No. | Margin Money | No. | Margin Money | No. | Margin Money | % (Sanctioned M.M.) | % (Disbursed M.M.) |
| KVIC | 1,409 | 35.23 | 155 | 6.96 | 45 | 2.06 | 19.76 | 5.85 |
| KVIB | 1,409 | 35.23 | 237 | 8.46 | 116 | 4.94 | 24.01 | 14.02 |
| DIC | 1,963 | 49.08 | 741 | 25.33 | 311 | 12.55 | 51.61 | 25.57 |
| Total | 4,781 | 119.54 | 1133 | 40.75 | 472 | 19.55 | 34.09 | 16.35 |

NATIONAL RURAL LIVELIHOOD MISSION (NRLM) Q-1 FY 2018-19

Amount in crore

| | 1 IIII out | t iii crore |
|-------------------------------------------|-------------|-------------|
| Particulars | Number | Amt. |
| Target (Fresh & Renewable) | 1,00,730.00 | 1410.00 |
| Cases submitted | 16,577.00 | 262.00 |
| Sanctioned | 10,150.00 | 161.00 |
| Disbursed | 9,183.00 | 133.00 |
| Achievement% (Sanctioned over submission) | 61.23 | 61.45 |
| Achievement% (Disbursed over submission) | 55.40 | 50.76 |

PRADHAN MANTRI MUDRA YOJANA (PMMY) Q-1 FY 2018-19

Number in actuals & Amount in crores

| Sr | State | Shish | Shishu Kishore | | Tarun | | Total | | |
|----|---------------|-----------|----------------|----------|--------|--------|-------|-----------|--------|
| | | No. | Disb. | No. | Disb | No. | Disb | No. | Disb |
| 1 | Tamil Nadu | 9,05,645 | 2,611 | 67,776 | 995 | 12,052 | 700 | 9,85,473 | 4,306 |
| 2 | Karnataka | 8,41,922 | 2,045 | 81,378 | 1,205 | 10,777 | 661 | 9,34,077 | 3,912 |
| 3 | Maharashtra | 6,81,924 | 1,748 | 54,910 | 983 | 11,481 | 801 | 7,48,315 | 3,532 |
| 4 | Odisha | 6,89,622 | 1,655 | 30,551 | 484 | 4,408 | 307 | 7,24,581 | 2,446 |
| 7 | Uttar Pradesh | 5,62,831 | 1,385 | 49,408 | 989 | 13,137 | 936 | 6,25,376 | 3,311 |
| 8 | Madhya Pra. | 4,83,362 | 1,281 | 25,832 | 493 | 6,933 | 460 | 5,16,127 | 2,234 |
| 9 | Rajasthan | 3,39,448 | 821 | 28,660 | 587 | 9,035 | 691 | 3,77,143 | 2,100 |
| 10 | Jharkhand | 2,39,129 | 577 | 11,926 | 241 | 2,687 | 197 | 2,53,742 | 1,015 |
| 12 | Gujarat | 2,13,010 | 645 | 25,828 | 473 | 6,267 | 417 | 2,45,105 | 1,535 |
| 13 | Punjab | 1,42,621 | 360 | 22,287 | 372 | 6,103 | 450 | 1,71,011 | 1,181 |
| 14 | Haryana | 1,46,797 | 390 | 16,935 | 310 | 4,661 | 347 | 1,68,393 | 1,046 |
| 15 | Chhattisgarh | 1,30,501 | 318 | 10,531 | 158 | 2,436 | 172 | 1,43,468 | 648 |
| 16 | Andhra Pr. | 50,194 | 162 | 63,808 | 1,205 | 6,077 | 428 | 1,20,079 | 1,794 |
| 19 | Telangana | 15,596 | 48 | 25,002 | 524 | 3,365 | 239 | 43,963 | 811 |
| | All India | 75,09,560 | 18,947 | 6,92,007 | 12,249 | 131828 | 9,156 | 83,33,395 | 40,352 |

Bank wise list is given in Table no.27

Out of total number at all India level, the share of Madhya Pradesh is 6.19% in numbers, which is in line with the share of population of state i.e. 5.77% approximately.

STANDUP INDIA SCHEME Q-1 FY 2018-19

Amount in crore

| Sr. | District | Fem | ale | M | ale | Total | | |
|-----|------------|--------|--------|--------|--------|--------|---------|--|
| | | Number | Amt. | Number | Amt. | Number | Amt. | |
| 1 | Barwani | | | 1 | 21.25 | 1 | 21.25 | |
| 2 | Bhopal | 7 | 94.75 | | | 7 | 94.75 | |
| 3 | Chhatarpur | 1 | 20.00 | | | 1 | 20.00 | |
| 4 | Dewas | 1 | 80.00 | | | 1 | 80.00 | |
| 5 | Dhar | 1 | 25.00 | 1 | 28.50 | 2 | 53.50 | |
| 6 | Gwalior | 2 | 92.00 | | | 2 | 92.00 | |
| 7 | Indore | 11 | 214.15 | 1 | 48.15 | 12 | 262.30 | |
| 8 | Jabalpur | 1 | 15.00 | | | 1 | 15.00 | |
| 9 | Katni | 1 | 18.00 | | | 1 | 18.00 | |
| 10 | Mandsaur | 1 | 63.00 | | | 1 | 63.00 | |
| 11 | Raisen | 1 | 40.00 | | | 1 | 40.00 | |
| 12 | Ratlam | 1 | 40.00 | | | 1 | 40.00 | |
| 13 | Rewa | 1 | 16.33 | | | 1 | 16.33 | |
| 14 | Seoni | | | 1 | 14.48 | 1 | 14.48 | |
| 15 | Shahdol | 2 | 70.13 | | | 2 | 70.13 | |
| 16 | Sidhi | 1 | 18.75 | | | 1 | 18.75 | |
| 17 | Singrauli | 1 | 18.50 | | | 1 | 18.50 | |
| 18 | Ujjain | 2 | 63.75 | | | 2 | 63.75 | |
| | TOTAL | 35 | 889.36 | 4 | 112.38 | 39 | 1001.74 | |

PRADHAN MANTRI AWAS YOJANA-URBAN-CREDIT LINKED SUBSIDY RELEASE STATUS

Amount in crore

| | | 7 Hillount III Cro | | |
|---------------------------------|-----------------------------------------------|-------------------------|---------------------|--|
| Particulars | No. of cases disbursed up to 30.06.2018 | Loan Amt. sanctioned | Subsidy released | |
| No. of cases for (Banks & HFCs) | 11,515 | 1,246 | 2,306 | |

Financial institution wise status is shown in Table no.29

DAIRY ENTREPRENEURSHIP DEVELOPMENT SCHEME-SUBSIDY RELEASED STATUS

Amount in crore

| Sr. | Component | Total | |
|-----|-------------------------------------------------------------------------|-------|-------|
| Sr. | Component | No. | Amt. |
| 1 | Establishment of small dairy units | 2,800 | 26.80 |
| 2 | Vermi compost with milch animal unit | 1 | 0 |
| 3 | Purchase of milking machines | 1 | 0.05 |
| 4 | Establishment of dairy product transportation facilities and cold chain | 1 | 0.03 |
| 5 | Cold storage facilities for milk and milk products | 2 | 0.09 |
| | Total | 2,805 | 26.96 |

ACHARYA VIDYA SAGAR GAU SAMVARDHAN YOJANA-SUBSIDY RELEASED STATUS

Amount in crore

| Sr. | Year | Number of accounts | Amount of subsidy released |
|-----|--------------------------|--------------------|----------------------------|
| 1 | 2017-18 | 2,287 | 29.88 |
| 2 | 2018-19 up to 30.06.2018 | 1,276 | 14.71 |
| | Total | 3,563 | 44.59 |

MUKHYA MANTRI YUVA MANDI UDYAMI YOJANA-PROPOSED SCHEME

M.P State Agricultural Marketing (Mandi) Board has introduced a new scheme "Mukhya Mantri Yuva Mandi Udyami Yojana". A brief details are as given below:

- Purpose- With the view to facilitate the farmers to sale of their agricultural produce locally.
- Loan amount- Rs 20 lakh (Maximum)
- Loan period- 5 years
- Applicant's age- 21-35 years
- Applicant's qualification- Graduate
- Interest subsidy- up to 7% on various categories
- Applicant's selection- By a board constituted by Mandi Board

Detailed guidelines are enclosed. House is requested to deliberate & adopt the scheme.

BANKS UNDER PCA-SANCTIONING THE PROPOSAL UNDER GOVERNMENT SPONSORED SCHEMES

It is informed that banks under Prompt Corrective Action (PCA) are not sanctioning the cases of government sponsored schemes. The matter is placed for discussion.

PRODUCT CODE FOR MUKHYA MANTRI KRISHAK UDYAMI YOJANA

Mukhya Mantri Krishak udyami Yojana has been launched by the State government for farmer's son/daughter to establish agriculture based/allied a new manufacturing and service unit e.g. agro processing, food processing, milk processing, cold storage, cattle feed etc. Keeping a view for better monitoring and implementation, there is a need to have a separate product code for this scheme in the core banking system of all banks operating in the state.

Banks are requested to create a separate product code for this scheme.

SWAROJGAR SAMMELAN ON 4TH AUGUST 2018

In conformity with the instructions of the Hon'ble Chief Minister of the State during last SLBC meeting held on 30.05.2018, "Swarojgar Sammelans" were organised on 4th August 2018 across the state with the objective to spread information about various government sponsored programmes and share the success stories, so that beneficiaries can get some takeaways for further improvement of their business activity. More than 50,000 cases were sanctioned/disbursed during the day at various locations in the districts.

SOME ISSUES WITH RESPECT TO GOVERNMENT SPONSORED SCHEMES

Turn Around Time (TAT) for disposal of loan proposals—Some banks are having centralised loan processing cell. Of late, it has been observed that there is delay in disposal of the credit proposals by some bank branches citing reason of centralised system. However, this is an internal mechanism of respective banks. However, they are supposed to follow the laid down procedure and time norms for

processing and disposal of the proposals as contained in the Fair Practices Code formulated by BCSBI (Banking Code and Standard Board of India). Bank Branch Managers should either sanction the proposal or reject on merit basis within the stipulated time norm of BCSBI as mentioned below, but not to keep pending under any condition.

| Sr. | Loan Amount | Time norms for disposal of credit proposals and credit refusal |
|-----|---------------------------------------------|-------------------------------------------------------------------|
| 1 | All loan applications up to Rs. 5 lacs | Within 2 weeks of receipt of application complete in all respect. |
| 2 | Loans above Rs. 5 lacs and up to Rs.25 lacs | Within 3 weeks of receipt of application complete in all respect. |
| 3 | Loans above Rs.25 lacs | Within 6 weeks of receipt of application complete in all respect. |

In case of rejection of proposals relating to Educational Loans & proposals of SC/ST applicants, the matter should be referred to the next Higher Authority.

Claiming margin money/interest subsidy in time- One of the implementing agencies of CM Self Employment schemes i.e. MSME has developed an online portal for processing the loan applications including margin money subsidy. All banks are supposed to claim margin money subsidy through this portal. But,

it has been observed that many banks are not claiming the margin money/interest subsidy timely. All Banks are requested to advise concerned branches to utilise the portal properly.

Login to MP-Online portal- Banks are supposed to enter the status of proposal into the MPOline portal. However, report as of 16th August 2018 shows that 1,098 branches in 28 banks are not yet logged in to the portal. Details are as under:

Number

| | | | | | 1 (01110 01 | | |
|-------------------------|-------------------|----------------------------------|------------------------|-------------------|----------------------------------|--|--|
| Bank Name | Total branches | Branches not yet logged in | Bank Name | Total branches | Branches not yet logged in | | |
| ICICI Bank | 238 | 204 | Federal Bank | 10 | 8 | | |
| State Bank of India | 1,048 | 197 | Bank of Maharashtra | 144 | 6 | | |
| Madhyanchal Gramin Bank | 450 | 178 | Oriental Bank of Comm. | 77 | 6 | | |
| CMPGB | 450 | 140 | Andhra Bank | 45 | 5 | | |
| Axis Bank | 137 | 93 | Bank of Baroda | 193 | 5 | | |
| Uco Bank | 168 | 46 | Punjab and Sind Bank | 40 | 5 | | |
| Yes Bank | 56 | 41 | Indian Bank | 35 | 4 | | |
| Central Bank of India | 480 | 35 | Indian Overseas Bank | 60 | 4 | | |
| IDBI Bank | 103 | 27 | Karnataka Bank | 7 | 3 | | |
| Union Bank of India | 292 | 24 | United Bank of India | 15 | 3 | | |
| Punjab National Bank | 285 | 15 | TMB | 3 | 2 | | |
| Canara Bank | 221 | 13 | Corporation Bank | 64 | 1 | | |
| NJGB | 392 | 12 | J&K Bank | 2 | 1 | | |
| Allahabad Bank | 205 | 11 | Total | 5,332 | 1,098 | | |
| Syndicate Bank | 112 | 0 | | | · | | |

The matter is put up for discussion.

RECONSTITUTION OF THE SUB COMMITTEES OF SLBC

Sub-committees of State Level Bankers' Committee play vital role in successful implementation of various schemes thereby thrusting upon to focus on "enablers" and "impeders" in banking development. It is expected that the Convenor bank of the sub-committee will collect/compile relevant latest data from banks, districts, government departments & other agencies and prepare comprehensive agenda note for the meeting.

Considering upon the present scenario of the banking sector, 9 sub-committees of SLBC were constituted in the year 2012 as under:

- 1. Agriculture, Convenor Bank-State Bank of India
- 2. Recovery, Convenor Bank-State Bank of India
- 3. SHGs, Convenor Bank-Allahabad Bank
- 4. Improving CD ratio, Convenor Bank-Union Bank of India
- 5. Industry, Convenor Bank-Punjab National Bank
- 6. MSME & RSETI, Convenor Bank-Bank of India
- 7. Education loan, Convenor Bank-Canara Bank
- 8. Housing, Convenor Bank-Central Bank of India
- 9. Scheduled Tribes- Convenor Bank-Central Bank of India

The Reserve Bank of India on 6th April 2018 came up with the "Revamp of Lead Bank Scheme". As per the revised guidelines, State Level Bankers' Committee meetings will primarily focus on policy issues. All routine issues should be delegated to sub-committee(s) of the SLBC to deliberate on detailed agenda. Further, area of model agenda has been revised and includes more market/business intelligence etc. In view of the above, there is a need to reconstitute the subcommittees. The proposed structure is as mentioned below:

1. STEERING SUB-COMMITTEE

Convenor Bank- Central Bank of India

Purpose- to deliberate on agenda proposals from different stakeholders and finalise a compact agenda for the SLBC meetings.

Chairman-Commissioner, Institutional Finance, Govt. of M.P.

Members-

- a) Chief General Manager, NABARD
- b) General Manager (FIDD), Reserve Bank of India
- c) Convenor, SLBC
- d) General Manager, State Bank of India
- e) General Manager, Punjab National Bank
- f) Zonal Head, HDFC Bank

2. SUB-COMMITTEE ON MSME & GOVERNMENT SPONSORED SCHEMES

Convenor Bank- Punjab National Bank

Purpose- to discuss on the issues on MSME and government sponsored programmes. Discussion on policy initiatives of the Central/State Government/RBI (Industrial Policy, MSME Policy, Start-Up Policy, etc.), and expected involvement of banks.

Chairman- Principal Secretary, MSME/Industry, Govt. of M.P. **Members-**

- a) All Implementing agencies of government sponsored schemes of the State Government
- b) Additional/Joint Director, DIF, Govt. of M.P.

- c) General Manager (FIDD), Reserve Bank of India
- d) Zonal Head, All Lead Banks
- e) Chairman, All RRBs
- f) Zonal Head, HDFC Bank
- g) Zonal Head Axis Bank
- h) Zonal Head ICICI Bank

3. SUB-COMMITTEE ON EDUCATION LOANS AND SKILL DEVELOPMENT

Convenor Bank- Canara Bank

Purpose- Education loans related issues and efforts towards skill development on mission mode partnering with Kaushal Vikas Kendra, National Skill Development Corporation etc. including a review of functioning of RSETIs

Chairman- Commissioner, DIF, Govt. of M.P.

Members-

- a) All Implementing agencies of government sponsored schemes of the State Government
- b) General Manager (FIDD), Reserve Bank of India
- c) Zonal Head, All Lead Banks
- d) Chairman, All RRBs
- e) Zonal Head, HDFC Bank
- f) Zonal Head Axis Bank
- g) Zonal Head ICICI Bank

4. SUB-COMMITTEE ON FINANCIAL INCLUSION

Convenor Bank- Central Bank of India

Purpose- To discuss the Financial Inclusion related issues, as financial inclusion is on the prime agenda of the Government.

Chairman- Commissioner, Institutional Finance, Govt. of M.P.

Members-

a) All Implementing agencies of government sponsored

- schemes of the State Government
- b) General Manager (FIDD), Reserve Bank of India
- c) Zonal Head, All Lead Banks
- d) Chairman, All RRBs
- e) Zonal Head, HDFC Bank
- f) Zonal Head Axis Bank
- g) Zonal Head ICICI Bank

5. SUB-COMMITTEE ON DIGITAL TRANSACTIONS

Convenor Bank- Bank of India

Purpose- Progress in increasing digital modes of payment in the State, provision of continuous connectivity with sufficient bandwidth, resolving connectivity issues/ connectivity options (Bharat Net, VSAT, etc.), installation of ATMs and PoS machines and status of implementation of e-receipts and e-payments in the State

Chairman- Commissioner, Institutional Finance, Govt. of M.P.

Members-

- a) All Implementing agencies of government sponsored schemes of the State Government
- b) General Manager (FIDD), Reserve Bank of India
- c) Zonal Head, All Lead Banks
- d) Zonal Head, HDFC Bank
- e) Zonal Head Axis Bank
- f) Zonal Head ICICI Bank
- g) BSNL

THE FOLLOWING SUB-COMMITTEES ARE PROPOSED TO KEEP IN THE EXISTING STRUCTURE.

6. SUB COMMITTEE ON SELF HELP GROUPS

Convenor Bank-Allahabad Bank

7. SUBCOMMITTEE ON AGRICULTURE

Convenor Bank-State Bank of India

8. SUBCOMMITTEE ON RECOVERY

Convenor Bank-State Bank of India

9. IMPROVING CREDIT DEPOSIT RATIO

Convenor Bank-Union Bank of India

10. SUBCOMMITTEE ON HOUSING

Convenor Bank-Central Bank of India

In view of discontinuation of CMRHM scheme and importance of PMAY-Urban scheme, the chairman of the sub-committee may be changed from ACS-P&RD to Secretary, Urban Administration & Development Deptt. Govt. of M.P.

DISSOLUTION OF THE SUB COMMITTEES

It is proposed to dissolute the following subcommittees.

(i) MSME & RSETI, Convenor Bank-Bank of India

The MSME subcommittee was formed to discuss the matter on MSMEs and RSETIs under chairmanship of the Principal Secretary, KVIB, Govt. of M.P. New MSME department has been established in the state after 2012. PNB is already holding meetings on MSME related issues.

(ii) Industry-Punjab National Bank

Industry subcommittee was formed to discuss the matter on big industry under chairmanship of the Principal Secretary-Industry. PNB is already holding meetings on MSME related issues.

(iii) Scheduled Tribes-Central Bank of India

The subcommittee on Scheduled Tribes was formed to discuss the matter on financing to ST category under chairmanship of the Commissioner, ST Welfare, Govt. of M.P. ST finance related issues and data is now a regular part of SLBC meeting.

The matter is presented for discussion.

CREATION OF BANK'S CHARGE ON THE LAND RECORDS ELECTRONICALLY- COMMENCING THE PROJECT

The Commissioner, Land Records (CLR), Government of Madhya Pradesh chaired a meeting on 24th July 2018 with the representative of some major banks to commence the project "creation of Bank's charge on land records electronically". The major discussion points are as given below:

- 1. Bank User Creation: CLR Admin will create 2 Bank Admin one being Verifier and other being Approver for creation of Bank Branch user. Bank Branch Manager who wishes to apply for mortgage in land records will apply as user to be verified and approved by Bank Admin.
- 2. **Branch Manager's Mortgage Application:** Authorized Bank Branch
 Manager shall login to
 https://mpbhulekh.gov.in portal.
 - 2.1 He will select the Survey number for mortgage application. All the survey numbers of that perticular Khata with basic imformation Khasra Area, Owner name, address etc shall be displayed.
 - 2.2 If land has existing mortgae it shall also be displayed.
 - 2.3 Land Owner shall be Aadhaar verified. If it multiple owners at least one owner shall be Aadhaar verified provided bank has collected signed authorisation from other owners to mortgage.
 - 2.4 Branch manager will select one or many Khasra of the Khata to apply mortgage.
 - 2.5 Branch Manager will enter loan account number, loan amount, loan sanction date in the respective field.
 - 2.6 A suggestion to add purpose of loan i.e crop loan, tractor loan, pump set loan, fertilizer loan house loan etc. shall be added. Bank shall provide the list of purpose as master.
 - 2.7 System generated Aadhaar authorisation consent, consent to

- mortgage will be generated which branch manager shall print. SLBC shall provide a common consent text to incorporate in the system generated form
- 2.8 Consent will be signed by land owner and counter signed by branch manager, scanned and uploaded in the WebGIS application. Signed copy shall be retained by bank.
- 2.9 Branch Manager shall submit the mortgage application. Before submitting the requisite fee shall be deducted from bank's top up (wallet with WebGIS system) or payment can be made through payment gateway.
- 2.10 Before submitting the application Bank Branch Manager shall give his Aadhaar based authentication.
- 2.11 Bank Manager can submit one application at a time or select many applications and submit them in bulk after Aadhaar authentication.
- 2.12 After submitting application a remark in Khasra a Remark "Land Mortgage application has been made by XXXXXX Bank is pending for approval" shall appear in the remark of Khasra.
- 2.13 Mortgage will move to respective Patwari's bucket in WebGIS application

3. Patwari's Verification: Respective

Patwari in who's jurisdiction Khasra fall will open the mortgage application.

- 3.1 Patwari as per his knowledge shall put his recommendation for approval, and shall forward the application to Tehsildar for approval.
- 3.2 If Patwari has objection to mortgage he will put suitable remark as reason of objection and forward to Tehsildar.
- 3.3 If Patwari does not take any action within 3 working days the application

- will automatically move to Tehsildar'a bucket for approval.
- 3.4 An e-mail and SMS notification shall be sent to Bank Branch manager about the Patwar's action.
- 4. **Tehsildar's Approval**: Respective Tehsildar in who's jurisdiction Khasra fall will open the mortgage application.
 - 4.1 Tehsildar shall approve the mortgage. If he find and discrepancy he may reject the application with assigning the reason.
 - 4.2 If Tehsildar does not take any action within 4 working days the mortgage application will automatically be approved.
 - 4.3 An e-mail and SMS notification shall be sent to Bank Branch manager about the Tehsildar's action.
- 5. Land Mortgage Removal: Same above steps shall be followed for removal of mortgage as for application of mortgage. That means Bank Branch shall apply, Patwari will verify and Tehsildar will approve the removal of mortgage.
- **6. Mortgage Removal:** Two options for removal of mortgage will be available
 - 6.1 *Option 1*: Application for removal of mortgage can be submitted online using e-KYC by both the bank and the bhumiswami. Subsequent to submission of the process for removal of mortgage will be similar to that for the creation of mortgage and the application decided.
 - 6.2 Option 2: Bhumiswami can apply for removal of mortgage separately. In such a case, the following process will be adopted.
 - Patwari/Tehsildhar will receive affidavit for removal of mortgage by landowner. Patwari will submit his report and recommendation for removal of mortgage.
 - Application shall move to Tehsildar's bucket. A Revenue case shall automatically be registered in "Revenue Case Management System (RCMS)".

- Notice to the interested parties including bank shall be issued from tehsildar's court.
- o After hearing claims and objection of all the parties case will be decided by Tehsildar.
- 7. Data to be recorded in the Land Records: Information of the charge of mortgage will be made available in the public domain. However, details of the mortgage such as purpose, loan amount sanctioned etc will not be available in the public domain. This will however be captured and provided in the bank login, since this information is useful for decisions on extending additional credit to the bhumiswami on an land on which a charge of mortgage already exists. This can be implemented going forward and not on already recorded mortgages.
- 8. Online submission of Form P-5: Banks requested facility for online submission of Form P-5. It was agreed that if the signed P-5 form after self-attestation is scanned and uploaded by the bank official, it will be accepted. CLR stated that the use of esign for enabling submission of digitally signed documents shall be made available as soon as possible.
- 9. **Use of aadhaar related information**: The banks will comply with the provisions of the Aadhaar Act and guidelines issued by UIDAI while dealing with the aadhaar related information
- 10. User Fee: No separate user fee is being charged for the services. However, it is understood that banks require certified copies of 'land records before sanction of loan and after sanction and record of mortgage in the land records. These copies are currently obtained by either the bank official or the bhumiswami visiting the tehsil office. Provision for download of certified copies of land records on payment of fees will be made available along with this module to increase ease of obtaining service by the loanee and the lender (banks). The banks stated that this facility will be useful and reduce the efforts taken by banks to obtain the information.

- 10.1 Following versions of the Certified Khasra copies shall be made available to Bank Branch.
 - Certified and digitally signed Khasra copy before application of mortgage application.
 - Certified and digitally signed Khasra copy after mortgage application with remark "Land Mortgage application has been made by XXXXXX Bank is pending for approval".
 - Certified and digitally signed Khasra copy after mortgage application with remark "Land has been mortgaged by XXXXX Bank on date XX/XX/XXXX for purpose of XXXXXXXXX".
 - Banks shall pay the fee at the time of submitting application and shall be able to download the certified copies of the documents from the portal.
 - User fee for the above 3 certified copies shall be as per the rates notified by of the CLR/Revenue Department, Government of Madhya Pradesh.
- 11. Wallet System for online purchase of certified copies: The banks agreed to the top up/wallet system proposed by CLR. The banks requested that the wallet should be maintained at the level of the individual units applying for mortgage.

12. Facility Roll out

12.1 Pilot Run: Central Bank of India, HDFC, State Bank of India and Bank of Baroda Bank shall select one branch each in Jabalpur, Indore, Shivpuri and Hosangabad districts respectively to run pilot for 2 weeks, starting from 1st August. Lessons learnt and best practices shall be incorporated in the Application Module.

- 12.2 **Training:** After pilot run district-wise training shall be conducted for Bank Branch managers for the mortgage module. Training shall be done in the premises (with computer labs) provided by banks. Trainers and training material (in electronic form) shall be provided by WebGIS team.
- 12.3 **Full rollout:** As soon as training is complete in district final roll-out in that district will be done. A training and rollout calendar shall be prepared jointly by Banks and CLR team after completion of pilot run.

PRESENT STATUS AS ON 10TH SEPTEMBER 2018

The pilot project for creation of Bank's charge on the land records electronically will be commencing shortly in districts Shivpuri, Gwalior, Jabalpur, Hoshangabad & Indore. To put this module in usage, Branch Managers of these districts are being trained. Once the training will be completed, final roll out will be made in these districts.

Lessons learnt and best practices shall be incorporated in the application module and will be implemented in remaining districts.

The matter is presented for discussion.

CREDIT DEPOSIT RATIO AS ON JUNE 30, 2018

Amount in crore

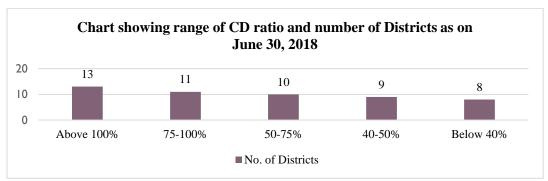
| | | | | 1 1 1 1 1 1 1 1 1 1 | Y-o-Y |
|-----|----------------------------------------------|----------|----------|----------------------------|----------------|
| SR. | IMPORTANT INDICATORS | June-17 | June-18 | Y-o-Y variation | variation % |
| | ALL BANKS | | | | |
| 1 | (i) Aggregate Deposits | 3,40,488 | 3,68,859 | 28,371 | 8.33 |
| | • Rural | 46,124 | 52,959 | 6,835 | 14.82 |
| | Semi Urban | 99,880 | 93,606 | -6,275 | -6.28 |
| | • Urban | 1,94,484 | 2,22,295 | 27,811 | 14.30 |
| | (ii)Bank Credit | 2,37,792 | 2,73,313 | 35,520 | 14.94 |
| | • Rural | 38,952 | 50,393 | 11,441 | 29.37 |
| | Semi Urban | 70,821 | 65,639 | -5,182 | -7.32 |
| | • Urban | 1,28,020 | 1,57,281 | 29,261 | 22.86 |
| 2 | COMMERCIAL BANKS | | | | |
| | Aggregate Deposits | 3,00,227 | 3,23,370 | 23,143 | 7.71 |
| | Bank Credit | 2,03,227 | 2,27,962 | 24,735 | 12.17 |
| 3 | REGIONAL RURAL BANKS | | | | |
| | Aggregate Deposits | 19,016 | 20,249 | 1,233 | 6.48 |
| | Bank Credit | 11,155 | 11,682 | 527 | 4.72 |
| 4 | COOPERATIVE BANKS | | | | |
| | Aggregate Deposits | 21,244 | 23,968 | 2,724 | 12.82 |
| | Bank Credit | 23,411 | 30,779 | 7,368 | 31.47 |
| 5 | Credit Deposit Ratio (Percent) | | | | |
| | Commercial Banks | 67.69 | 70.50 | 2.80 | 2.80 |
| | Regional Rural Banks | 58.66 | 57.69 | -0.97 | -0.97 |
| | Cooperative Banks | 110.20 | 128.42 | 18.22 | 18.22 |
| | All Banks | 69.84 | 74.10 | 4.26 | 4.26 |
| | All Banks as per credit place of utilisation | 72.08 | 76.16 | 4.08 | 4.08 |

Bank wise deposits, advances & CD Ratio is shown in Table no. 3(i)

- Aggregate deposits moderated for the first quarter of current fiscal. Year-on-year (yo-y) basis, aggregate deposits grew at the rate of 8.33% and bank credit grew at the rate of 14.94% (y-o-y).
- Bank credit growth in rural and urban centres recorded double-digit growth (y-o-y). Credit growth in rural centres was maximum followed by urban centres. Semi urban centres recorded negative growth y-o-y.
- The pick-up in credit growth helped in improving the banking system's credit-

- deposit (C-D) ratio to 74.10% at end-June 2018 from 69.84% a year ago.
- CD ratio of Commercial Banks improved from 67.69% in June 2017 to 70.50% in the current quarter.
- Including the credit, which has been financed from outside the state but it is being utilized in the state, the CD ratio comes to 76.16% during June 2018. An amount of Rs 7,626 crore credit is being utilized in the state.
- Branches/ offices in urban/metropolitan centres accounted for nearly 59% banking business followed by semi-urban (25%) and rural (16%) centres.

DISTRICT WISE CD RATIO



District wise deposits, advances & CD Ratio is shown in Table no. 3(ii)

- The districts, where C-D ratio was more than 100% as on June 2018 are, Dhar, Narsinghpur, Khargon, Vidisha, Ashok Nagar, Dewas, harda, Sehore, Rajgarh, Raisen, Barwani, Shajapur and Agar Malwa.
- District having C-D ratio between 75-100% are, Hoshangabad, Guna, Bhopal, Burhanpur, Jhabua, Ratlam, Sehopur, Indore, Ujjain, Khandwa and mandsaur.

DISTRICTS WITH CD RATIO BELOW 40% AS ON 30.06.2018

Amount in crores

| Sr. Districts | Districts | Lead | Dep | osits | Adva | vances Variati | | ation | tion CD Ratio%* | |
|---------------|-----------|--------|--------|--------|--------|----------------|--------|--------|-----------------|-------|
| | Bank | Jun-17 | Jun-18 | Jun-17 | Jun-18 | Jun-17 | Jun-18 | Jun-17 | Jun-18 | |
| 1 | ANUPPUR | CBOI | 3,087 | 3,160 | 649 | 720 | 73 | 71 | 21.02 | 22.78 |
| 2 | DINDORI | CBOI | 1,020 | 1,118 | 293 | 376 | 98 | 83 | 28.73 | 33.66 |
| 3 | MANDLA | CBOI | 2,521 | 2,780 | 907 | 1,042 | 259 | 135 | 35.98 | 37.49 |
| 4 | SHAHDOL | CBOI | 3,453 | 4,141 | 1,107 | 1,122 | 688 | 15 | 32.06 | 27.10 |
| 5 | SINGRAULI | UBI | 6,941 | 7,329 | 2,297 | 2,522 | 388 | 225 | 33.09 | 34.41 |
| 6 | TIKAMGARH | SBI | 3,128 | 3,717 | 1,143 | 1,303 | 589 | 160 | 36.54 | 35.06 |
| 7 | UMARIA | SBI | 1,736 | 2,202 | 425 | 485 | 466 | 60 | 24.48 | 22.04 |
| 8 | REWA | UBI | 9,809 | 10,299 | 3,204 | 3,486 | 490 | 282 | 32.66 | 33.84 |

District wise deposits, advances & CD Ratio is shown in Table no. 3(ii)

- The credit dispensation in certain districts viz. Anuppur, Dindori, Mandla, Shahdol, Singrauli and Umaria in the state has been historically low, as a result of various factors such as lack of necessary infrastructure, varying ability to absorb credit, etc.
- In terms of RBI guidelines, a Special Sub Committee has been formed in respective districts which is supposed to draw up Monitorable Action Plans for improving the CD ratio. As these

districts are generally located in hilly, colliery terrains and the people are dependent solely on the primary sector. In such areas, conventional methods are not likely to work unless the all stake holders come together in especially meaningful way. There is an urgent need to give a serious thought on this score by the State Government, RBI and other stake holders.

This issue is presented for discussion.

CM HELPLINE COMPLAINT

PROPOSED CHANGE IN L1 AND L2 OFFICER

Different modes are available for the general public for making complaints against the Banks. The Chief Minister Helpline complaint redressal mechanism is one of them, wherein the different levels of redressal of complaints have been defined by the State Government. The LDM is made grievance redressal officer at Level-1. If the complaint is not resolved within 7 days, it will be escalated to Level-2 officer i.e. District Collector automatically. There are 4 different levels for redressal.

Of late, it has been reported that the District Coordinators and branches are not supporting LDMs in submission of reply. Due to nonsubmission of reply by the District Coordinators and branches, large no. of complaints remain pending for closure. As many as 29,074 complaints are pending with various banks as on 12.09.2018.

Further, due to vast network of bank branches and large number of schemes under implementation, the volume of complaints received is huge and the time period allotted to the L-1 officer for redressal is 7 days. As such, major chunk of the LDM's time is being consumed in grievance redressal and in the process, the main focus on coordination and developmental activities in the district gets impaired.

Time and again, this issue has been taken up with appropriate authority. But issue is yet to be

resolved. In order to discuss the above issue a meeting under chairmanship of the Principal Secretory-Finance, Government of Madhya Pradesh was held on 08.08.2018 at Bhopal. It was suggested that

- a) The complaints redressal cell/department at the Zonal/Regional Office may be designated as L-1 Officer of the bank as provided in CPGRAMS Portal of GoI.
- b) Zonal/Regional Office will directly coordinate with concerned branch for redressal of complaint and feed the reply in the portal.
- c) On Scrutiny of the reply, concerned level officer will close the complaint.
- d) Some banks suggested that necessary modifications in the software should be made so that state level officer may assign the complaints to respective Regional heads without manual intervention and referred as L-0.
- e) LDM may be designated as L-2 officer.

<u>District wise status of complaints is given in</u> <u>Table no-33</u>

REDRESSAL OF CM HELP LINE COMPLAINTS PENDING AT L-1 TO L-4 LEVEL

Status as on 12.09.2018

| Level | Level Designation | | DIF | Total |
|-------|-------------------|--------|--------|--------|
| L-1 | LDM | 1,171 | 2,768 | 3,939 |
| L-2 | Collector | 784 | 815 | 1,599 |
| L-3 | Commissioner | 1,254 | 1,555 | 2,809 |
| L-4 | CIF | 9,534 | 11,193 | 20,727 |
| | Total | 12,743 | 16,331 | 29,074 |

The Principal Secretary-Finance and Commissioner, Institutional Finance, Govt. of M.P. reviewed bank wise status of pending complaints on 14th September 2018. He instructed the banks to continue the current redressal system of CM Helpline complaints till the new system is implemented.

He instructed the concerned department of state government to provide status of pending complaints to the banks in excel format every fortnight along with L1, L2, L3 levels duly segregated age wise.

He expressed concern over not taking part of senior official in the meeting by some banks.

Hon'ble Chief Minister personally monitors these complaints through 'Samadhan On-line'.

Redressal of complaints pertaining to Banks/Banking services will be the focus area during the next 'Samadhan On-line'. Hon'ble Chief Minister will review the progress in the next Samadhan On-line meeting scheduled during 1st week of October 2018. Therefore, the PS advised all banks to redress all pending complaints and bring the number of long pending cases to NIL.

The PS advised that Banks can visit CIF with redressed cases for uploading in the portal. This will facilitate in real time data mining.

The matter is placed for discussion.

OPENING OF "BANKING OUTLETS" IN VILLAGES HAVING POPULATION 5000 AND ABOVE

In terms of RBI circular FIDD.CO.LBS.BC.No.82/02.01.001/2015-16 dated December 31, 2015, for opening of Banking Outlets in villages having population 5000 and above, all 47 identified centres in the state have been covered by the banks as on 31st August 2018. Bank wise details are as given below:

Status as on 31.08.2018

| S.No. | Name of District | Name of Scheduled Commercial Bank selected to open brick and mortar branches | Name of Villages covered |
|-------|------------------|------------------------------------------------------------------------------|--------------------------|
| 1 | Bhind | Central Bank of India | Manhad |
| | | Central Bank of India | Goara |
| | | Central Bank of India | Rahawali Ubari |
| | | Syndicate Bank | Sherpur |
| | | Vijaya Bank | Sukand |
| | | Central Bank of India | Jawasa |
| 2 | Balaghat | State Bank of India | Bisoni |
| | | State Bank of India | Temni |
| 3 | Barwani | Bank of India | Khurmabad |
| | | Bank of India | Dugani |
| | | Bank of India | Solwan |
| | | Narmada Jhabua Gramin Bank | Danodroud |
| | | State Bank of India | Jalkheda |
| | | Bank of India | Jhopali |
| | | Bank of India | Jamati |
| | | State Bank of India | Vilva |
| | | State Bank of India | Khokri |
| | | State Bank of India | Chiklay |
| 4 | Bhopal | Bank of Baroda | Kanhasaiya |
| 5 | Chhindwara | Yes Bank | Berdi |
| | | State Bank of India | Ekalbihari |
| 6 | Dewas | Ratnakar Bank | Bawdikheda |
| 7 | Dhar | Axis Bank | Awaldand |
| | | Bank of India | Sejwaya |
| | | State Bank of India | Timayachi |
| | | Bank of India | Gumanpura |
| 8 | Khandwa | Bank of India | Khirala |
| 9 | Hoshangabad | State Bank of India | Bijanwada |
| | | Indian Bank | Raipur |
| | | State Bank of India | Sangakheda kalan |
| 10 | Mandsaur | Punjab National Bank | Khilchipura |
| | | Bank of India | Multanpura |
| 11 | Panna | State Bank of India | Itwan Kalan |
| | | State Bank of India | Khora |
| | | Bank of India | Nayagaon |
| | | State Bank of India | Jaswant Pura |
| 12 | Satna | State Bank of India | Aber |
| | | ICICI Bank | Bhishampur |
| | | Canara Bank | Kharam Seda |
| | | Allahabad Bank | Deomau Dalal |
| 13 | Sehore | Narmada Jhabua Gramin Bank | Bhonra |
| 14 | Tikamgarh | State Bank of India | Astaun Khas |
| | | State Bank of India | Bachhoda Khas |
| | | State Bank of India | Chhandawani Khas |
| | | State Bank of India | Muhara Khas |
| | | State Bank of India | Biawarkhas |
| | | State Bank of India | Satguwan Khas |

Brick & Mortar Branch: 15

Banking Outlets manned by BCs: 32

NOTICE ISSUED TO BANKS BY NAGAR PALIKA NIGAM-KHANDWA

The Commissioner, Nagar Palika Nigam-Khandwa citing the reason of "traffic jams" has issued a notice to various bank Branch Managers in Khandwa. It is directed that either make proper parking arrangement at existing premises or shift the branch to alternate premises having adequate parking arrangement, otherwise, the premises may get sealed by Nagar Nigam at Bank's risk and responsibility. It is also informed that similar type of letter had been issued earlier by the Collector, Khandwa. In this regard, it is submitted that,

- a) While looking for premises, a commercial assessment is made by the Banks on volume of banking business that will be generated during the next ten/twenty years. Banks give the utmost importance to the business requirements, the customers it intends to target and business potential etc.
- b) Preferences are given to premises located on the main road or in the strategic place in a prominent business locality to tap the business potentiality of the area.

- Safety needs viz. distance from Police station, Fire station etc. are also taken care of to avert the untoward incidents.
- d) Bank enters into a lease agreement with the landlord for premises and requirement of additional space in the existing premises depends upon the availability of space and other terms and conditions.

In view of the above, it will be appropriate to advise Nagar Nigam/District Administration, Khandwa to improve traffic management system and vehicle control system to avert congestion. Shifting of branch will not be a viable proposition for the Banks as they have already entered into a lease agreement. However, in case of new premises at these locations, banks may be directed to take care of proper vehicle arrangements in the basement or any other nearby location.

The agenda is put up for discussion.

CREDIT FINANCING TO WATER AND SANITAION SECTOR

To accelerate the efforts to achieve universal sanitation coverage and to put focus on safe sanitation, the Hon'ble Prime Minister launched the **Swachh Bharat Mission (SBM)** on 2nd October,2014. The Mission aims to achieve a Swachh Bharat by 2nd october, 2019.

Swachh Bharat, in rural areas includes improving the levels of cleanliness through Solid and Liquid waste management activities and making Gram Panchayats Open Defecation Free (ODF). SBM also envisages adequate safe water for drinking, cooking and other domestic basic needs on a sustainable basis. Safe water is to be readily and conveniently accessible at all times and in all situations.

Status in Madhya Pradesh*

- There are around 10 lakh households that still do not have a toilet.
- Overall as per SBM, currently there are
 1.55 lakh dysfunctional toilets.
- Total APL others without toilet: 1.53 lakh

Why credit is required for ODF?

- 10 lakh household (say 10×5=50 lakh persons, which is 6.51% of total population) do not have toilet.
- Dysfunctional toilets
- Not eligible for incentive
- Cannot afford up-front investment before creceiving incentive
- Toilets require repair/upgradation
- Water connection etc.

Proposed loan delivery model by banks

- Water and sanitaion is included under 'Social Infrastructure' category of priority sector lending.
- Loan amount will be ranging from 5,000 to 25,000/-
- Since, these are micro credit, the loan may be given to people through MPSRLM as group finance under Self Help Groups.

*Source-water.org

The matter is placed for discussion.

CASH MANAGEMENT PROTOCOL DURING ELECTION PERIOD

Elections to the Madhya Pradesh Legislative Assembly will be due shortly. In order to ensure smooth transportation of clean and genuine cash by banks during election period, the following guidelines have been issued by Department of Financial Services, GOI.

- The Bank shall ensure that the cash of outsourced agencies/ companies carrying bank's cash shall not, under any circumstances, carry cash of any third party agencies/ individuals. **Towards** this. the outsourced agencies/ companies shall carry letters/ documents etc. issued by the banks giving details of the cash released by the banks to them and carried by them for filing the ATMs and delivering cash at other branches, blanks or currency chests.
- The personnel of the outsourced agencies/ companies accompanying cash van shall carry identity card issued by the respective agencies.
- The aforesaid procedure has been stipulated for the reason that during the period of election if the authorized officials of the Election Commission (District Election Officer or any other authorized official) intercepts the outsourced agency/ company's cash van for inspection, the agency/ company should be in a position to show the clearly to Election Commission through document and also physical inspection of the currency that they have collected the cash from the banks for the purpose of replenishing the bank's ATMs with cash or delivery of the cash to some branches of the banks or currency chest on the instructions of the bank.
- The aforesaid procedure shall be part of the standard operating rules and procedure of banks for transport of cash.

The matter is placed for information.

OTHER AGENDA

RURAL SELF-EMPLOYMENT TRAINING INSTITUTE

Performance highlights of RSETIs in the State as on 30.06.2018 FY 2018-19

- There is a target of 1,226 number of programmes for current financial year, out of which 215 training programs were conducted at the end of first quarter.
- Out of the target of total 35,740 trainees, 6,072 candidates were trained up to 30.06.2018.
- Since inception (2011), 7,476 programmes have been conducted wherein 2,06,956 candidates were trained. Out of these, 1,38,122 candidates are settled and settlement ratio was 66.74%.

Performance highlights of RSETIs in the State as on 30.06.2018 FY 2018-19 is given in table no-26

PENDING CLAIM FOR REIMBURSEMENT

A sum of Rs. 289.48 Lac of State Bank of India is pending for reimbursement from the Govt. of MP on account of training costs for the years 2010-11 to 2017-18. A list of RSETIs along with year wise pending claim amount is enclosed.

SELF HELP GROUPS BANK LINKAGES

During the first quarter of financial year 2018-19, 8,453 SHGs were credit linked and 5,761 SHGs were savings linked by the banks.

Data of some banks need to be reconciled. Despite repeated reminders, some banks did not submit the data. Further, banks should take care of previous data, while reporting to SLBC. *Bank wise data is shown in the table no. 19*

CREDIT FACILITY TO MINORITY COMMUNITIES, SC/ST & WOMEN

Outstanding & Disbursement to Minority Community

Total outstanding loans to minority community were Rs. 11,011 crores to 7,34,891 minority communities as of 30th June 2018. Banks have disbursed an amount of Rs.1,054 Crores covering 56,537 beneficiaries of Minority Communities during the first quarter of FY 2018-19.

Bank wise status is shown in Table no. 20 & 21

Outstanding & Disbursement to Scheduled Castes (SC) & Scheduled Tribes (ST)

Total outstanding loans to scheduled caste & scheduled tribe community were Rs. 8,235 crores and 6,424 crore respectively as on June 30, 2018. During current financial year, 696 crore and 583 crore were disbursed to SC and ST communities respectively.

Bank wise status is shown in Table no. 22 & 23

Outstanding & Disbursement to Women beneficiaries

Total outstanding loans to women were Rs. 25,739 crores to 27,14,882 women beneficiaries as on 30th June, 2018. Banks disbursed an amount of Rs.4,732 crores to 3,64,691 women beneficiaries during the first quarter of current fiscal.

Bank wise status is shown in Table no. 24

This issue is presented for information.

SUB COMMITTEE MEETINGS OF SLBC

Details of the sub-committee meetings of SLBC as on 06.09.2018 are as given below:

A. SUBCOMMITTEE ON SELF HELP GROUP

Convenor Bank- Allahabad Bank Meeting held on- 07.06.2018

Actionable points-

1. SHG: Progress under SHG Financing

a. In the state of MP a potential of 10 Lakh SHGs exists against which as on March 2018, around 3 Lakh SHGs have been SB Linked and 1.75 Lakh have been credit linked. For financial year 2018-19, a target of credit linkage of 1 Lakh SHGs has been given to the banks. Banks may make all efforts to achieve the target.

[Action By: SRLM and NABARD]

 Banks to organize credit camps to credit link 10,000 SHGs by 10th July 2018 in association with SRLM and NABARD.

[Action By: All Banks, SRLM and NABARD]

c. 50% of the target for FY 2018-19 to be achieved by Sept'18.

[Action By: All Banks]

d. Banks to circulate the latest circular of RBI regarding KYC verification of SHG members wherein banks to open Savings account for SHGs by obtaining KYC of office bearers of the SHG and not to insist on collection of information of all members of the SHGs.

[Action By: All Banks]

e. Banks to circulate to all their branches the correct product code for opening of SHG A/cs. SRLM to provide flow chart of product code to the controlling offices of Banks to SLBC in this regard. Banks and SRLM may explore use webinar for understanding the use of product code

[Action By: SRLM]

- f. Banks to ensure that the codes used for the SHGs for the transactions done on or after 01st April 2018 are corrected and disbursement figures are tallied with SRLM. Five banks i.e BOI, UBI, Allahabad Bank, NJGB and CMPGB to achieve 100 percent compliance for usage of product code and other banks should also strive for achieving 100 percent compliance.
- g. Bank of India, NJGB, CMPGB and Union Bank of India may undertake a test check for correction of data entered by them from 1st April 2018 by using correct product code on pilot basis.

[Action By: Concerned Banks]

2. JLG: Progress under JLG Financing

Bank-wise target of 53500 JLG was given to the banks for FY 2018-19. House has agreed upon to explore the potential under the area to work out the strategies for achievement of the target. Most important part under these is NABARD is providing grant assistance @Rs.2000/per JLG.

[Action By: All Banks]

3. Village Level Programmes

In order to give push to SHG-BLP program, NABARD has decided to conduct 6000 VLPs during the FY 2018-19. NABARD provides financial assistance of Rs.2000.00 per VLP to the branches conducting VLPs. The Banks may conduct the VLPs and forward the claims to NABARD through the DDMs concerned. House has agreed upon to take the advantage of this forum for linkage of SHGs along with Financial Literacy. As suggested by RBI, all rural branches have to conduct one VLP in all villages by December 2018.

[Action by: All Banks and NABARD]

4. Livelihood Enterprise Development Programme (LEDP)

NABARD has introduced Livelihood and Enterprise Development Programme for creating sustainable livelihoods amongst SHG members. So far, total 28 LEDPs has been sanctioned by NABARD and 33 LEDPs are likely to be sanctioned during the year 2018-19. House has agreed upon to take the advantage of this programme for financing in livelihood activities in cluster mode.

[Action by: All Banks and NABARD]

5. Training of Bankers on SHGs

All the Banksconduct training programmes for newly joined Branch Managers in rural branches for making them understand SHG concept and financing to SHGs. NABARD provides financial as well as faculty support through DDMs for training and capacity building of the Bankers on SHGs and JLGs in the districts. Banks may indicate their needs through LDMs/RMs to our DDMS for conduct of such programmes. Banks may also consider conducting capacity building programmes for their officers/staffs at their training institutes through NABARD support. Banks to provide requirement/list for the NABARDs support on training needs.

[Action By: All Banks and NABARD]

6. E-Shakti

NABARD has initiated the project E-Shakti for digitization of books and records of SHGs and it is being implemented in 9 districts of MP (Indore, Ujjain, Mandsaur, Mandla, Vidisha, Dewas, Jabalpur, Chhindwara and Gwalior). For better handholding and speedy credit linkage, the banks will be provided Login /id and Password for viewing and verifying the status of SHGs before taking credit decisions. Since, E-Shakti portal is not linked with the CBS of banks, CGM, NABARD advised bankers to take up the matter with their controller for giving access to E-Shakti Portal in CBS and NABARD to take up the matter with corporate office of Banks. Banks and SRLM may issue necessary instructions to their Regional Offices/District Units for participating under the project.

[Action By: NABARDand All Banks]

7. Replication of Bank Sakhi

- a. Bank Sakhi model has emerged as successful model for providing support to individual and SHGs in their transactions at village level. Banks to promote and expedite the process by reporting inactive locations for induction of Bank Sakhi.
- b. NABARD requested all banks to contact their corporate offices for appointing SHG members as BC. A separate meeting of Head of Department of banks and corporate BC may be called to discuss the matter further in consultation with RBI, SRLM and banks.

[Action by: All Banks, RBI, SRLM and NABARD]

8. Model of financing SHG-JLG:

NABARD has entered into MOU with three RRBs for financing of JLGs. 6000 JLGs are proposed for financing during FY 2018-19. Banks may adopt the OU model of financing under SHG/JLG with NABARD supported SHPIs/JLGPIs.

B. SUBCOMMITTEE ON INDUSTRY/MSME

Convenor Bank- Punjab National Bank Meeting held on- 27.07.2018 **Major Actionable points-**

lajoi Actionable points-

1. Whitelisting of MP Online Portal-

It was pointed out that only 8 banks have successfully whitelisted the MP Online Portal on their network viz. BOB, BOI, Canara Bank, CBI, Dena Bank, IOB, PNB and SBI. The convenor-SLBC said that as major banks have already whitelisted the MP Online Portal, all other banks should also ensure whitelisting.

Action Point: Concerned Banks viz. Allahabad Bank, Andhra Bank, Axis Bank, Bandhan Bank, BOB, Bank of Maharashtra, CMPGB, Corporation Bank, DCB Bank, DCCB, Federal Bank, HDFC, ICICI, IDBI, Indian Bank, Indusind Bank, J&K Bank, Jila Sahakari, Karnataka, Karur Vaisya, Kotak Mahindra, MGB, Nagpur Nagrik Sahakari, NJGB, OBC, Punjab & Sind Bank, RBL, SBI, Syndicate, Tamilnadu Merchantile, UCO, UBI, United Bank, Vijaya Bank and Yes Bank to ensure whitelisting within 1 month.

2. Reconciliation of subsidy of the Government Sponsored Schemes.

The agenda was left open for discussion in the next Sub-Committee meeting. All Banks to submit the reconciled data by 15th August 2018.

3. Collateral free loan up to Rs. 10.00 lacs

Shri Pankaj Agarwal, Principal Secretary-MSME, GoMP inquired about the status with RRBs. CMPGB and all other RRBs confirmed that they are following the RBI guideline and no collateral security is being obtained for loans up to Rs. 10.00 lacs. Sh. Jatin Rawal, GM, RBI pointed out that the Banks which are not eligible for CGTSME scheme also needs to abide by the policy of RBI and provide collateral free loan for the amount up to Rs. 10.00 lacs.

C. SUBCOMMITTEE ON AGRICULTURE

Convenor Bank- State Bank of India Meeting held on- 14.08.2018

Major Actionable points-

- 1. The Agriculture Production Commissioner (APC), desired that a confirmation be obtained from all Banks by 30/09/2018 that their corporate targets for 2018-19 are in line with the ACP (Annual Credit Plan)
- 2. APC stressed the need to link ADHAR Card in all KCC accounts.
- 3. CGM NABARD expressed concern at over financing of farmers by Banks and stressed upon the need for credit according to the Scale of finance, without exception.
- 4. Rabi crop insurance premium to be reconciled by 30/09/2018.

- 5. Shri Kaushik Sinha, GM, State Bank of India suggested that there must be a structured interaction between NABARD and Banks. The Regional Manager or Chief Manager (Credit) should attend the DLCC meeting.
- 6. CGM NABARD requested for activation of e-Shakti portal in CBS of all the Banks so that the SHG credit linkage could be improved upon.
- 7. GM, RBI advised that list of FPOs should be uploaded by NABARD in the SLBC portal
- 8. Shri Rajesh Rajora, Principal Secretary, impressed upon the need for long term credit investment to the farm sector with special focus on post-harvest management, rural godowns and combined harvesters and High tech custom hiring services.

D. SUBCOMMITTEE ON IMPROVING CD RATIO

Convenor Bank- Union Bank of India Meeting held on- 21.08.2018

Major Actionable points-

- 1. SLBC had requested IIM-Indore for conducting scientific study in historically low CD ratio districts for improving the same. IIM-Indore submitted the proposal to SLBC for conducting study in Shahdol district. The matter was discussed in the meeting. The committee was of the view that professional fee submitted by IIM-Indore is appearing the higher side for a district. Therefore, the committee decided to entrust the task to 'NABCON' (NABARD Consultancy Services).
- 2 NABARD

E. SUBCOMMITTEE ON RECOVERY

Convenor Bank- State Bank of India Meeting held on- 05.09.2018

Major Actionable points-

- 3. Sub-committee meeting should be attended by senior most or second senior most executive of member banks.
- 4. ATRs must be submitted by all participant of the meeting immediately after receipt of minutes of meeting.
- 5. RRC portal must be updated by all Banks on regular basis.
- 6. Government officials will send a letter to collector regarding pending DM permission in SARFEASI cases.
- 7. Task force committee will select beneficiary in DLCC meeting of first quarter.
- 8. All banks will analysis to 10 to 15 NPA in Government sponsored cases and will put the reasons to SLBC.
- 9. Under financing should be avoided by all banks in Government Sponsored cases.

F. SUBCOMMITTEE ON EDUCATION LOAN

Convenor Bank- Canara Bank Meeting held on- 14.09.2018

Major Actionable points-

- 1. State Govt Education loan schemes to be mobilized by all the bank and claim to be sent timely to all eligible students.
- 2. All banks review the rate of Interest of education loan which are comes under state or central subsidy schemes.
- 3. All banks monitor the Vidya Lakshmi scheme portal and process application on time.
- 4. All banks to confirm whether ITR is required every year or only require at a time of sanction of loan, whereas SBI confirm that he is taking every year.
- 5. All bank to send claim application under Higher Education loan guarantee scheme on time.
- 6. With respect to the life insurance coverage of the students, Canara bank is sharing 25% of the total premium amount, other banks are advised to take up the matter with the respective banks for sharing some portion of the premium amount as their share.

G. SUBCOMMITTEE ON HOUSING

Convenor Bank- Central Bank of India Meeting held on- 12.09.2018

Major Actionable points-

- 1. It is observed that progress under CLSS (Credit Linked Subsidy Scheme) is not satisfactory. It was advised that all banks should appoint nodal officer for improving the performance in the State.
- 2. In view of discontinuation of CMRHM scheme and importance of PMAY-Urban scheme, the house decided that the chairman of the sub-committee may be changed from ACS-P&RD to Secretary, Urban Administration & Development Deptt. Govt. of M.P. The same may be placed at SLBC forum for ratification.

PRADHAN MANTRI FASAL BIMA YOJANA- DESCRIPTION OF DIFFICULTIES

Pradhan Mantri Fasal Bima Yojana (PMFBY) provides a comprehensive insurance cover against failure of crops. The Government has made Aadhaar mandatory for availing crop insurance under PMFBY. As the PMFBY is compulsory for loanee farmers availing crop loans for notified crops in notified areas, banks have been mandated to play a vital role in increasing the coverage under the scheme. Under this scheme, the role of banks is to facilitate the farmers and the insurance companies. However, some problems are being faced by the banks, which need to be redressed. The main problem, which are facing by bank branches is:

- There is no proper mapping of all notified crops, villages, Patari halka etc. into the portal.
- The branches are facing difficulty in uploading and reconciling the data on the portal.

OTHER PROBLEMS

- The branches are remitting the premium to the Insurance Companies on the due dates. But as
 the amount is directly credited in their Bank's Account, the reconciliation is not done by the
 Insurance Companies on real time basis because of which the branches have to face lot of
 problem.
- Due to mistake committed by certain branch the Insurance premium is remitted to the wrong Insurance Companies which the branch comes to know after the claim amount starts coming and they do not receive it. At this juncture the Insurance Companies also do not cooperate.

REQUEST AND SUGGESTIONS:

- In case the area, crop, scale of finance and the premium amount are correct and the premium amount is remitted on time then clerical mistakes like name of the branch, name of the village, patwari halka no., name of the tehsil should not become the issue for non-payment of Insurance claim
- Insurer must not repudiate such claims, where the delay is proved to be for reasons beyond the control of the banks/financial institutions.
- The branch should be given 2-3 chances for uploading the data in the portal after which the insurance companies should accept the data in offline mode as the mapping is not proper in the portal.
- The insurance companies should provide support to the branches.

The matter is placed for discussion.

ANY OTHER ISSUE WITH PERMISSION OF THE CHAIR